# Measurement and Analysis of Radiofrequency Radiation **Exposure Level from Different Mobile Base Transceiver Stations** in Ajaokuta and Environs, Nigeria

Ushie, P. O.<sup>a,1</sup>, Victor U. J. Nwankwo<sup>b,2</sup>, Ayinmode Bolaji<sup>c</sup> and Osahun, O. D.<sup>d</sup> <sup>a</sup> Department of Physics, Cross River University of Technology, Calabar, Nigeria

<sup>b</sup> Department of Physics and Energy Studies, Salem University, Lokoja, Nigeria

<sup>c</sup> Department of Physics, University of Ibadan, Ibadan, Nigeria

<sup>d</sup> Department of physics, University of Benin, Benin City, Nigeria

Abstract: We present the result of a preliminary assessment of radio-frequency radiation exposure from selected mobile base stations in Ajaokuta environs. The Power density of RF radiation within a radial distance of 125m was measured. Although values fluctuated due to the influence of other factors, including wave interference from other electromagnetic sources around reference base stations, we show from analysis that radiation exposure level is below the standard limit  $(4.5W/m^2 \text{ for } 900MHz \text{ and } 9W/m^2 \text{ for } 18000MHz)$  set by the International Commission on Non-ionizing Radiation Protection (ICNIRP) and other regulatory agencies. **Keywords** – Ajaokuta environ, Electrosmog meter, ICNIRP, Base station site, Non-ionising radiation

# Introduction

I.

The term radio frequency (RF) covering all frequencies used for communication, radar, satellites etc. is a rate of oscillation in the range of about 3 kHz to 300 GHz, which corresponds to the frequency of radio waves, and the alternating currents which carry radio signals. RF usually refers to electrical rather than mechanical oscillations, perhaps since RF cannot be seen it has been confused with ionizing radiation. The consequence of exposure to both can be stated as been very different. Radio transmissions relatively a very new technology, which had its beginning in the theoretical work of Maxwell and experimental work of Hertz, a German physicist. Many others also made contributions, including the development of devices which could detect the presence of radio waves (Aslan, 1972). Over the years, the transmission of radio waves has become an established technology which is taken for granted and which among other things provides for broadcasting to our homes for entertainment, the most recent development resulting in the domestic satellite dish antenna (Kitchen, 2001).

In the case of radio transmitters, however, the whole intention is to transmit RF energy into free space and the antenna used to do so is specifically designed to achieve this objective. Very low frequencies, e.g. mains power frequency do not give rise to any significant amount of radiation. However, as we increase the frequency, then it becomes increasingly possible to radiate electromagnetic waves, giving a suitable antenna to act as an efficient launcher. Wavelength ( $\lambda$ ) is an important parameter in considering antenna system and propagation since it is a factor in determining the physical dimension of antennas. It relate to the velocity (c) and frequencies (f) of radiation as; (1)

 $c = \lambda f$ 

Radio waves can therefore be referred to either by the wavelength or the frequency. Radiations are of two types; ionizing and non-ionizing radiation. Ionizing radiation is radiation capable of ejecting electrons from atoms and molecules with the resultant production of harmful free radicals. There is a minimum quantum energy below which this disruption cannot take place. Since the human body is largely water, the water molecule is used to define this minimum level (Hopfer, 1980). The highest RF used as standard for RF safety is 300GHz which corresponds to a wavelength of 10-300 meters and lies in the extra high frequency (EHF) band of the radio frequency spectrum (Gregory, 2000). However, in radio transmitters using very high supply of voltages, ionizing radiation is in the form of X-rays. It is therefore clear that ionizing radiation is not inherent in the RF energy but rather that both forms of radiation can co-exist to produce hazards that we must be conscious of. Non-ionizing radiation cannot ionize matter because its energy is lower than the ionization potential of atoms or molecules of the absorber. The term non-ionizing radiation thus refers to all types of electromagnetic radiation that do not carry enough energy per quantum to ionize atoms or molecules of the absorber. Near ultraviolet

<sup>&</sup>lt;sup>2</sup> TWAS-Bose Research Fellow, S.N. Bose National Centre for Basic Sciences, Kolkata, India.

radiation, visible light, infrared photons, microwaves, and radio waves are examples of non-ionizing radiation (Guy, 1987).

## II. Materials And Method

A handheld three-axis RF meter (electrosmog meter) was used for the measurement of the power density of electromagnetic radiation from the mobile base stations. The meter is a Broad band device for monitoring high frequency radiation in the range of 50 *MHz* to 3.5 *GHz*. It is used in three-axis (isotropic) measurement mode and includes audio alarm with adjustable threshold and 200 point manual memory function, extremely sensitive. A 4-digit LCD display offers mV/m, A/m, W/cm<sup>2</sup> or W/m<sup>2</sup>. Display resolution: 0.1V/m,  $0.1\mu$ W/m<sup>2</sup>,  $0.001\mu$ W/cm<sup>2</sup>, and  $0.001\mu$ W/m<sup>2</sup>. The meter measures the value Electric Field, **E** and converts it into Magnetic Field, **H** and the power density *S* (i.e the power per unit area) expressed in Watts per Meter squared (W/m<sup>2</sup>).

Most of the base stations have at least 3 sectorial antennas on it, which means that they cover  $360^{\circ}$  sector area (Ayinmode, 2010; Victor et al, 2012). This implies that measurement can be taken in any convenient direction around the station. Measurements were taken every 25m to 150m radius from each mast. On getting to the site, a quick environmental assessment was made. Such as the density of houses around, vegetation and the visibility of any other mast are assessed.

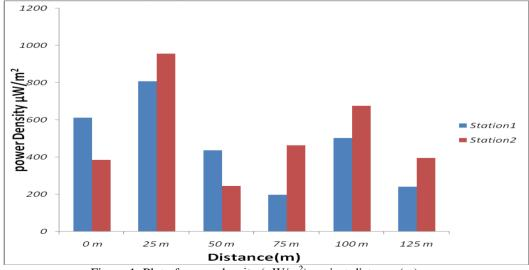
The meter was set to the triaxial measurement mode and also to the maximum instantaneous measurement mode, to measure the maximum instantaneous power density at each point. Each measurement was made by holding the meter away from the body, at arm's length and at about 1.5m above the sea level pointing towards the mast as suggested by Ismail et al (2010). The values of the measured power densities were taken and recoded when the meter is stable (about 3 mins). Precautions were taken as much as possible, so that the measured value were not influenced by other sources. Movement of the meter while measurements were taken was avoided to reduce excessive field strength values due to electrostatic charges.

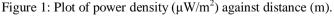
<b>Power density in</b> μW/m <sup>2</sup>											
S/N	Distance (m)	ST1 Etisalat	ST2 Etisalat	ST3 Glo	ST4 MTN	ST5 Glo	ST6 MTN	ST7 Glo	ST8 MTN	ST9 Airtel	ST10 Glo
1	0	608.7	384.0	420.3	152.2	131.1	206.1	122.1	274.2	112.2	332.1
2	25	806.7	954.2	509.3	171.5	157.1	268.2	132.3	300.0	128.9	378.0
3	50	435.2	242.4	551.5	261.1	150.8	534.2	15.9	311.3	150.5	390.1
4	75	195.9	461.4	225.3	1250.0	378.4	1730.0	2.2	1180.0	164.4	249.5
5	100	500.7	673.7	224.0	145.9	88.0	341.2	5.4	549.1	72.1	120.1
6	125	240.0	393.1	272.8	80.5	49.4	82.8	1.1	82.2	289.9	7.9

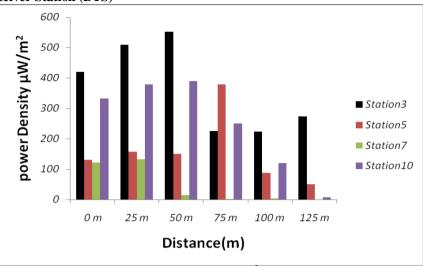
III.	<b>Results And Discussion</b>	
Table 1: N	leasured values of Power density	7

\*ST—station

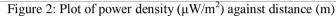
### **Etisalat Base Transceiver Station (BTS)**

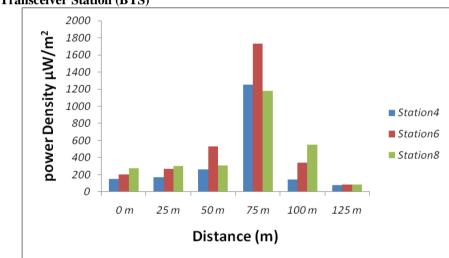






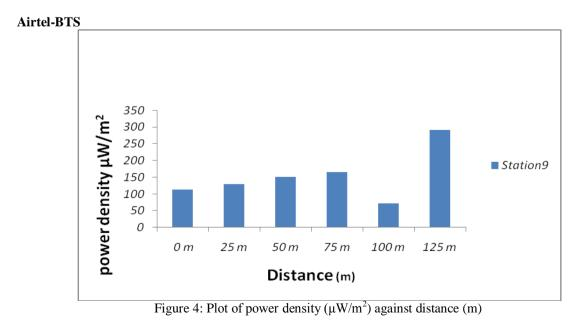
**Glo Base Transceiver Station (BTS)** 





MTN Base Transceiver Station (BTS)

Figure 3: Plot of power density  $(\mu W/m^2)$  against distance (m)



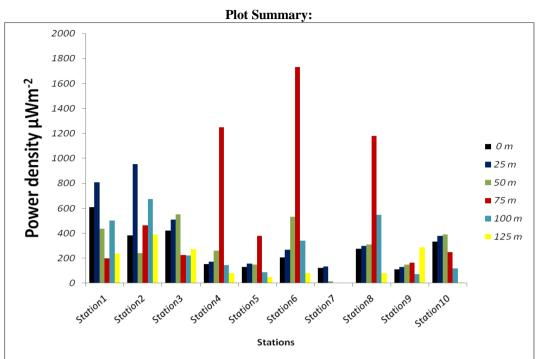


Figure 5: Plot of power density ( $\mu$ W/m<sup>2</sup>) against stations

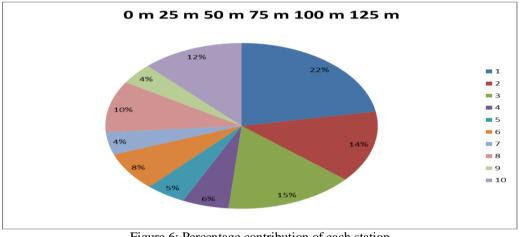


Figure 6: Percentage contribution of each station

# IV. Discussion

The highest value of power density was recorded at 25m radius of an Etisalat BTS - Base Transceiver Station (fig 1). The value dropped and then increased again at 100m from the foot of the base stations. Though this increase might be influenced by other RF emission gadgets like radio transmitters, TV antennas etc. Globacom BTS (fig 2) recorded the highest radio frequency emission at 50m from the base station and dropped as the distance from the foot of the base stations increases. MTN BTS (fig 3) registered its highest emission at 75m from the foot of the base stations. Airtel BTS (fig 4) recorded its highest radio frequency emission at 125m from the base station (this may however due to additional influence from other sources/base stations around this reference base station). Values were minimal and below the ICNIRP set standard. In all cases, the radio frequency radiation emissions from the base station protection (ICNIRP). However, values were assumed to be influenced by some known and unknown factors such as EM radiation from FM and TV antennas, satellite dish etc.

### V. Conclusion

The study started with an introduction to the concept of radio frequency radiation. It also highlighted various sources of the emission. Measurement of the Power density from ten (10) base transceiver stations (BTS) were measured covering about 4 networks – Etisalat, Globacom, MTN and Airtel. Although measurements were influenced by unavoidable factors, values were found to be below the standard limit  $(4.5W/m^2 \text{ for } 900MHz \text{ and } 9W/m^2 \text{ for } 18000MHz)$  set by the International Commission on Non-ionizing Radiation Protection (ICNIRP) and other regulatory agencies.

### Acknowledgements

We are grateful to the Department of Physics and Energy Studies, Salem University, Lokoja and Dr. Norbert N. Jibiri, of Radiation and Health Physics Laboratory, Department of Physics, University of Ibadan Nigeria for their helpful contributions during this work.

### References

- [1]. Aiman Ismail, Norashidah M. Din, Md Z. Jamaludin and Nagaletchumi Balasubramaniam (2010), 'Mobile Phone Base Station Radiation Study for Addressing Public Concern'. American Journal of Engineering and Applied Science, 3(1), pp117-120
- [2]. Aslan, E. (1972), 'Broadband Isotropic Electromagnetic Radiation Monitor'. IEEE Trans. Vol. IM-21, No. 4, pp 421.
- [3]. Ayinmode, O. B. (2010), 'Estimation of Radio Frequency Power Density around GSM Base Stations in Western part of Ibadan City, Nigeria'. M.Sc. Thesis 2010. Dept. of Physics, University of Ibadan, Nigeria
- [4]. Gregory, L. (2000), 'Vulnerability of wire line and cellular telecommunication networks to high power radio frequency field'. U.S department of commerce, HMSO Books, London. Pp 14-19.
- [5]. Guy, A. W. (1987), 'Dosimetry assessment with exposure to non-ionising radiation VLF to Microwave', Health Physics Vol. 53, No. 6, pp. 569–584.
- [6]. Hopfer, S. and Adler, D. (1980), 'An ultra broadband (200kHz–26GHz) high sensitivity probe'. IEEE Trans. Vol. IM-29, No. 4,
- ICNIRP (1998), 'Guidelines for limiting exposure to time-varying electric, magnetic and electromagnetic fields (up to 300 GHz)'. *Health Physics*, Vol. 74, No. 4, April 1998, pp. 494–522.
- [8]. Nwankwo, V.U.J., Jibiri, N.N., Dada, S.S., Onugba, A.A., and Ushie, P., (2012), 'Assessment of radio-frequency radiation exposure level from selected mobile base stations (MBS) in Lokoja, Kogi State, Nigeria'. ArXiv:1210.1399
- [9]. Ronald kitchen (1999), 'Radio frequency and microwave safety handbook; Reed educational and professional publisher'. Royal Society of Canada Expert Panel, 1999, pp 24

#### Bibliography

- [10]. Allen, S. G. and Harlen, F. (1983), 'Sources of exposure to radiofrequency and forest'.
- [11]. Hopfer, S. (1972) 'The Design of Broadband Resistive Radiation Probes', IEEE Trans. Vol. IM-21, No. 4, pp 416.
- [12]. Hyland, G.J. (2001), 'The physiology and environmental effects of non-ionizing electromagnetic radiation'. The European parliament, bruxelles.
- [13]. Hyland, GJ (2003), 'How exposure to GSM and Tetra base stations radiation can adversely affect humans'. Department of physics university of warwick, uk.
- [14]. Jokela, K. (1988), 'Theoretical and measured power density in front of VHF/ UHF broadcasting antennas'. Health Physics, Vol. 54, No. 5
- [15]. Joris, E. and Dirk B (2007), 'A possible effect of electromagnetic radiation from base stations on the number of breeding house sparrows'. Research institute for nature International zurick, pp (181-185). ISBN 0–7506–1264–9.
- [16]. Joseph, K. (2008), 'Electromagnetic radiation from mobile phones and their base stations; health effect'. Ghana atomic energy commission.
- [17]. Mann, S. M, '*Exposure to radio waves near mobile base stations*'. NRPB Report R321, NRPB Chilton, Didcot, Oxfordshire OX11 0RQ UK.
- [18]. Max H. Lonbardi, 'Radiation safety in nuclear medicine second edition'. CRC press, pp 55.
- [19]. Public exposure guidelines for mobile phone base stations <u>www.ofcom.org.uk</u>.
- [20]. Saunders, R. D. (1991), 'Biological effects of exposure to non-ionizing UHF broadcasting antennas'. Health Physics, Vol. 54, No. 5
- [21]. Stuchly, S. S.(1986), 'Energy Deposition in a Model of Man: Frequency Supplement B for Amateur radio stations. Supplement C for mobile and portable devices'.