LSB Based Digital Image Watermarking For Gray Scale Image

Himanshu Bhusan Mohapatra¹Saumendra Behera²

1 (Department of Electronics & Communication Engineering ,Gandhi Engineering College, India)
2 (Department of Electronics & Communication Engineering ,GandhiInstitute For Technology, India)

Abstract: In recent years, internet revolution resulted in an explosive growth in multimedia applications. The rapid advancement of internet has made it easier to send the data/image accurate and faster to the destination. Besides this, it is easier to modify and misuse the valuable information through hacking at the same time. Digital watermarking is one of the proposed solutions for copyright protection of multimedia data. A watermark is a form, image or text that is impressed onto paper, which provides evidence of its authenticity. In this paper an invisible watermarking technique (least significant bit) and a visible watermarking technique is implemented.

This paper presents the general overview of image watermarking and different security issues. Various attacks are also performed on watermarked images and their impact on quality of images is also studied. In this paper, Image Watermarking using Least Significant Bit (LSB) algorithm has been used for embedding the message/logo into the image. This work has been implemented through MATLAB.

Keywords - Watermarking, Least Significant Bit (LSB), JPEG (Joint Photographic Experts Group), Mean Square Error (MSE) and Peak Signal to Noise Ratio (PSNR).

I. Introduction

Watermarking is a technique used to hide data or identifying information within digital multimedia. Our discussion will focus primarily on the watermarking of digital images, though digital video, audio, and documents are also routinely watermarked. Digital watermarking is becoming popular, especially for adding undetectable identifying marks, such as author or copyrightinformation.

The digital watermarking process embeds a signal into the media without significantly degrading its visual quality. Digital watermarking is a process to embed some information called watermark into different kinds of media called Cover Work [1, 3]. Digital watermarking is used to hide the information inside a signal, which cannot be easily extracted by the third party. Its widely used application is copyright protection of digital information. It is different from the encryption in the sense that it allows the user to access, view and interpret the signal but protect the ownership of the content. Digital watermarking involves embedding a structure in a host signal to "mark" its ownership [4]. Digital watermarks are inside the information so that ownership of the information cannot be claimed by third party [5]. While some watermarks are visible [6], most watermarks are invisible.

The best known Watermarking method that works in the Spatial Domain is the Least Significant Bit (LSB), which replaces the least significant bits of pixels selected to hide the information. This method has several implementation versions that improve the algorithm in certain aspects.

II. Basic Model

Basic model of watermarking with four stages as shown in figure 2.1 below: [5, 8]

- Generation
- Embedding
- Distribution and attacks
- Detection and Recovery.

Explanation about the Generation, Embedding and Detection stage is presented together.

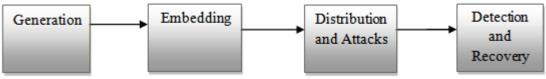


Figure 2.1 Basic Model

In Generation stage watermark is created and its contents should be unique and complex such that it is difficult to extract or damaged from possible attacks.

In Embedding stage watermark is embedded in cover media. Embedding is directly related to extraction algorithm. Hence Embedding algorithm is combination of watermark with chosen media, so the result is equivalently:

WM= E (CI, WI)

Where CI is original image, WI is watermark, E is embedding function and WM is the watermarked media.

The Distribution process can be seen as transmission of signal through watermark channel. Possible attacks in broadcast channel may be intentional or accidental.

Detection process allows owner to be identified and provides information to the intended recipients.

There are two kinds of detection: Informed detection and Blind detection. To insert a watermark we can use spatial domain, transform domain.

CLASSIFICATION OFWATERMARKING

Digital Watermarking techniques can be classified as:

- TextWatermarking
- ImageWatermarking
- AudioWatermarking
- VideoWatermarking

In other way, the digital watermarks can be divided into three different types as follows:

- i. Visiblewatermark
- ii. Invisible-Robustwatermark
- iii. Invisible-Fragilewatermark

CLASSIFICATION OF WATERMARKINGATTACKS

Many operations may affect the watermarking algorithms and destroy it. Those operations that destroy watermark data are called attacks [7]. Here are some of the best known attacks.

- **Simple attacks:** (other possible names include "waveform attacks" and "noise attacks") are conceptually simple attacks that attempt to impair the embedded watermark by manipulations of the whole watermarked data (host data plus watermark) without an attempt to identify and isolate the watermark.
- **Detection-disabling attacks:** (other possible names include "synchronization attacks") are attacks that attempt to break the correlation and to make the recovery of the watermark impossible or infeasible for a watermark detector, mostly by geometric distortion like zooming, shift in (for video) direction, rotation, cropping, pixel permutations, subsampling, removal or insertion of pixels or pixel clusters, or any other geometric transformation of thedata.
- Ambiguity attacks: (other possible names include "deadlock attacks," "inversion attacks," "fake watermark attacks," and "fake-original attacks") are attacks that attempt to confuse by producing fake original data or fake watermarkeddata.
- **Removal attacks:** are attacks that attempt to analyze the watermarked data, estimate the watermark or the host data, separate the watermarked data into host data and watermark and discard only the watermark.
- **Cryptographic attacks:** The above two type of attacks, removal and geometric, do not breach the security of the watermarking algorithm. On the other hand, cryptographic attacks deal with the cracking of thesecurity.

III. Spatial Domain Techniques

Techniques in spatial domain class generally share the following characteristics:

- > The watermark is applied in the pixeldomain.
- > No transforms are applied to the host signal during watermarkembedding.
- > Combination with the host signal is based on simple operations, in the pixeldomain.
- > The watermark can be detected by correlating the expected pattern with the received signal.

REVIEW OFLSB

In a digital image, information can be inserted directly into every bit of image information or the more busy areas of an image can be calculated so as to hide such messages in less perceptible parts of an image [4],[7]. Tirkelet.alwereoneofthefirstusedtechniquesforimagewatermarking.Twotechniqueswerepresentedto hide data in the spatial domain of images by them. These methods were based on the pixel value's Least Significant Bit (LSB) modifications.

The algorithm proposed by Kurah and McHughes [9] to embed in the LSB and it was known as image downgrading [2]. An example of the less predictable or less perceptible is Least Significant Bit insertion. This section explains how this works for an 8-bit grayscale image and the possible effects of altering such an image. The principle of embedding is fairly simple and effective. If we use a grayscale bitmap image, which is 8- bit, we would need to read in the file and then add data to the least significant bits of each pixel, in every 8-bit pixel. In a grayscale image each pixel is represented by 1 byte consist of 8 bits. It can represent 256 gray colors between the black which is 0 to the white which is 255.

The principle of encoding uses the Least Significant Bit of each of these bytes, the bit on the far right side. If data is encoded to only the last two significant bits (which are the first and second LSB) of each color component it is most likely not going to be detectable; the human retina becomes the limiting factor in viewing pictures [7].

For the sake of this example only the least significant bit of each pixel will be used for embedding information. If the pixel value is 138 which is the value 10000110 in binary and the watermark bit is 1, the value of the pixel will be 10000111 in binary which is 139 in decimal. In this example we change the underline pixel.

WATERMARK EMBEDDED ANDEXTRACTION

All images are 256*256 Pixels by 8 bit per pixel gray scale image.

Select an image CI to be used as base image or cover image in which watermark will be inserted. Select an image to be used as watermark Reading images WI which will be added to baseimage.

n: integer

n=no. of least significant bits to be utilized to hide most significant bits of watermark under the base image

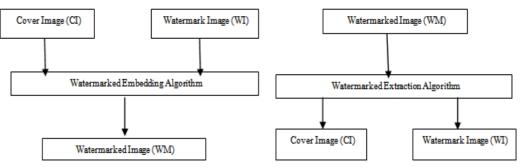
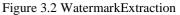


Figure 3.1WatermarkEmbedded



Watermark Embedded

For each pixel in base, watermark, watermarked_image Do End

Enddo

Base_image:set n least significant bits to zero Watermark:shift right by 8-n bits

Watermarked-image : add values from base and watermark

Watermark Extraction

In watermarked image for each pixel in watermarked image and extracted image Do

Watermarked image:

Shift left by 8-n bits Extracted image:

Set to the shifted value of watermarked image

The technique used will be LSB technique which is a form of spatial domain technique.

This technique is used to add an invisible and visible watermark in the image by varying the number of bits to be replaced in base image.

IV. Experimental Results

The Mean Square Error (MSE) and the Peak Signal to Noise Ratio (PSNR) are the two error metrics used to compare image compression quality. This ratio is often used as a quality measurement between the original and a watermarked image. If one of the signals is an original signal of acceptable (or perhaps pristine) quality, and the other is a distorted version of it whose quality is being evaluated, then the MSE may also be

regarded as a measure of signalquality.

Cover ImageCI (Flower)

MSE is a signal fidelity measure. The goal of a signal fidelity measure is to compare two signals by providing a quantitative score that describes the level of error/distortion between them. Usually, it is assumed that one of the signals is a pristine original, while the other is distorted or contaminated by errors.

Suppose that $x = \{x_i | i = 1, 2, \dots, N\}$ and $y = \{y_i | i = 1, 2, \dots, N\}$ are two finite-length, discrete signals (e.g., visual images), where N is the number of signal samples (pixels, if the signals are images) and x_i and y_i are the values of the ith samples in x and y, respectively. The MSE between the signals x and y is

 $\begin{array}{c} 1^{N} & 2 \\ MSE(\mathbf{x}, \mathbf{y}) \Box & \Box (xi \Box yi) \\ i \Box & 1 \end{array}$

Ν

In the MSE, we will often refer to the error signal $e_{i,=} x_i - y_i$, which is the difference between the original and distorted signals. If one of the signals is an original signal of acceptable (or perhaps pristine) quality, and the other is a distorted version of it whose quality is being evaluated, then the MSE may also be regarded as a measure of signal quality.

MSE is often converted into a peak-to-peak signal-to-noise ratio (PSNR) measure

PSNR 🗆 10log10

 L^{2} MSE

Where L is the dynamic range of allowable image pixel intensities. For example, for images that have allocations of 8 bits/pixel of gray-scale, $L = 2^8 - 1 = 255$. The PSNR is useful if images having different dynamicrangesarebeing compared, but otherwise contains nonewinformation relative to the MSE.







1stbit substitution 2ndbitsubstitution 3rdbitsubstitution 4th bitsubstitution (Invisible Watermarked Image)



5thbitsubstitution 6thbit substitution7thbitsubstitution8th bitsubstitution Visible Watermarked Image)

The figure 4.1 shows various images, WI, upon which the algorithm was implemented and their corresponding watermarked copy WM. Values for mean square error (MSE) and peak signal to noise ratio (PSNR) are measured. Table 4.1

Method	PSNR	MSE
LSB or 1st Bit Substitution	54.87	0.21
2nd Bit Substitution	45.54	1.83
3rd Bit Substitution	38.25	9.80
4th Bit Substitution	31.68	44.50
5th Bit Substitution	25.42	188.28
6th Bit Substitution	19.28	772.72
7th Bit Substitution	13.21	3129.01
MSB or 8th Bit Substitution	14.3467	2.3900e+003
MSB or 8th Bit Substitution	14.3467	2.3900e+

TABLE 4.1 PSNR & MSE for Different Bit Substitution

V. Images With Distortions

Here we have applied different types of distortion to the watermarked image and the Mean Squared Error (MSE) for the images is calculated. The traditional error measuring techniques are mainly MSE and Peak Signal to Noise Ratio (PSNR). These are widely used because they are simple to calculate and are independent of viewing conditions and individual observers.

VARIOUS ATTACKS ON THE WATERMARKED IMAGE

1. Salt and PaperNoise

Bit Substitution	Watermarked Image		Salt and Paper Noise	
	PSNR	MSE	PSNR	MSE
Bit=1	141.40	142.25	26.63	140.33
Bit=2	143.97	142.11	26.64	137.59
Bit=3	148.73	139.83	26.71	134.84
Bit=4	145.69	136.52	26.53	144.24
Bit=5	143.86	136.65	26.81	149.50
Bit=6	131.87	132.88	26.93	135.00
Bit=7	136.97	133.00	26.93	138.74
Bit=8	184.13	187.42	25.44	180.95

2. Gaussian Noise

Bit Substitution	Watermarked Image		Gaussian Noise	
	PSNR	MSE	PSNR	MSE
Bit=1	205.67	203.96	25.07	204.85
Bit=2	206.11	205.22	25.04	203.76
Bit=3	204.74	204.71	25.05	207.45
Bit=4	205.57	205.86	25.03	207.47
Bit=5	205.40	205.40	25.04	207.62
Bit=6	204.45	207.13	25.00	207.14
Bit=7	197.64	198.67	25.18	199.47
Bit=8	193.72	190.94	25.36	194.93

3. Poisson Noise

Bit Substitution	Watermarked Image		Poisson Noise		
	PSNR	MSE	PSNR	MSE	
Bit=1	34.06	34.57	32.78	33.70	
Bit=2	34.27	34.09	32.84	34.74	
Bit=3	34.62	34.47	32.79	34.81	
Bit=4	34.81	34.89	32.74	34.51	
Bit=5	35.78	35.23	32.70	35.39	
Bit=6	33.64	33.92	32.86	33.65	
Bit=7	37.52	38.00	32.37	38.23	
Bit=8	36.24	35.96	32.61	36.28	

4. SpeckleNoise

Bit Substitution	Watermarked Image		Speckle Noise	
	PSNR	MSE	PSNR	MSE
Bit=1	49.75	49.57	31.21	49.26
Bit=2	49.45	49.83	31.19	49.56
Bit=3	49.70	50.33	31.15	50.11
Bit=4	50.51	50.31	31.15	49.82
Bit=5	50.84	51.13	31.08	51.10
Bit=6	48.52	48.78	31.28	48.75
Bit=7	56.21	55 62	30.71	56.15
Bit=8	75.30	74.26	29.46	74.85

Noise on 'Bit=1'



Speckle Noise PoissonNoise GaussianNoise Salt and PaperNoise

VI. Conclusion

The increasing amount of digital exchangeable data generates new information security needs. Multimedia documents and specifically images are also affected. Users expect that robust solutions will ensure copyright protection and also guarantee the authenticity of multimedia documents. In the current state of research, it is difficult to affirm which watermarking approach seems most suitable to ensure an integrity service adapted to images and more general way to multimedia documents.

The tool used for the execution of this algorithm was "Matlab". The aim of the program is to replace the LSB of the base image with the MSB of the watermark.

References

Journal Papers:

- PreetiGupta, "Cryptographybaseddigitalimagewatermarkingalgorithmtoincreasesecurityofwatermarkdata", International Journal of Scientific & Engineering Research, Volume 3, Issue 9 (September 2012) ISSN2229-5518
- Manpreet Kaur, Sonika Jindal, Sunny Behal, "A Study of Digital Image Watermarking", IJREAS, Volume 2, Issue 2 (Februry 2012)pp-126-136
- B Surekha, Dr GN Swamy, "A Spatial Domain Public Image Watermarking", International Journal of Security and Its Applications Vol. 5 No. 1, January,2011
- [4] Robert, L., and T. Shanmugapriya, "A Study on Digital Watermarking Techniques", International Journal of Recent Trends in Engineering, vol. 1, no. 2, pp. 223-225,2009.
- H.Arafat Ali, "Qualitative Spatial Image Data Hiding for Secure Data Transmission", GVIP Journal, Volume 7, Issue 2, pages 35-37, 2, August2007
- [6] Cox, Miller and Bloom, "Digital watermarking", 1st edition 2001, San Fransisco: Morgan KaufmannPublisher
- [7]. Brigitte Jellinek, "Invisible Watermarking of Digital Images for Copyright Protection" University Salzburg, pp. 9 17, Jan2000.
- Lu, C-S., Liao, H-Y., M., Huang, S-K., Sze, C-J., "Cocktail Watermarking on Images", 3rd International Workshop on Information Hiding, Dresden, Germany, Sep 29-Oct. 1,1999
- [9] Dr. Martin Kutter and Dr. Frederic Jordan, "Digital Watermarking Technology", AlpVision, Switzerland, pp 1 4M Ozaki, Y. Adachi, Y. Iwahori, and N. Ishii, Application of fuzzy theory to writer recognition of Chinese characters, International Journal of Modelling and Simulation, 18(2), 1998,112-116.
- [10] J.J.K.O. Ruanaidh, W.J.Dowling, F.M. Boland, "Watermarking Digital Images for Copyright Protection", IEEE ProcVis. Image Signal Process. Vol. 143, No. 4, pp 250 - 254. August1996.

Thesis:

- [11] Mitra Abbasfard"Digital Image Watermarking Robustness: A Comparative Study", Delft University of Technologyrertre , 2009: 74 pages
- [12] HarpuneetKaur, "Robust Image Watermarking Technique to Increase Security and Capacity of Watermark Data" Thapar Institute of Engineering & Technology, Patiala, India, May 2006: 79pages
- [13] K. Vanwasi, "Digital Watermarking-Steeringthefutureofsecurity" Edition 2001, available athttp://
- www.networkmagazineindia.com/200108/security1.html
- [14] Saraju Prasad Mohanty, "Watermarking of Digital Images", Indian Institute of Science Bangalore, pp. 1.3 1.6, January1999 Books:
- [15] Andreas Koschan, MongiAbidi, "DigitalColour Image Processing" Published by John Wiley & Sons, Inc., Hoboken, New Jersey, Published simultaneously inCanada.