Trends ,Patterns And Effects of Fatal Poisoning in Coastal Odisha

^{*1}Dr. Deepali Prusty, ²Dr. Jyotish Chandra Choudhury

3rd Year Pgt ,Dept Of Fmt Scb Medical College Cuttack , Odisha Guide.^T Asso Prof , Dept Of Fmt Scb Medical College Cuttack, Odisha² Corresponding Author: *Dr. Deepali Prusty

I. Introduction

Acute poisoning is one of the most common cause for emergency hospital admissions.

Poison is defined as any substance(solid ,liquid , gas) which when introduced through any manner inside the body interferes with the normal body functions and causes ill health by its systemic or local effects or both. It is caused by excessive single dose or several small doses taken over a short interval of time. India has shown increasing incidences in accidental , homicidal and suicidal poisoning because of greater use and easy availability of chemicals for industrial and domestic purposes. Knowing the pattern of poisoning in a region not only helps to take the preventive measures but also helps in early diagnosis and treatment. Poisoning is the most common method adopted in India to commit suicide. Sometimes findings of poison in the stomach is neither obtained on autopsy nor detected by chemical analysis. In such cases the opinion is either furnished on the basis of treatment papers and history or is considered as negative autopsy. Sometimes diagnosis of poison is not clear in treatment papers, in such cases gross findings in stomach mucosa might be of immense help to correlate and make the diagnosis of poisoning. Provisional diagnosis of particular variety of poison is usually mentioned in FSL requisition , which helps them to analyze the suspected poison first and to furnish the report at the earliest . It narrows down the waiting period. Keeping these facts in view it was considered worthwhile to study the gross findings in stomach in cases of fatal poisoning at SCB MCH Cuttack Odisha .

"All substances are poisons, there is no such thing as non poison" - PARACELSUS.

The word poison is evolved from the Latin word POTION meaning to drink for health. In due course of time the definition of poison has changed to its present form that is any substance in any amount by any route if it produces harmful effects like disease, deleterious effects or death over the body it will be labeled as poison. Primitive man was aware of natural poisons from animal and plants and indeed used them on his weapons. The study of poisons is started from 1500 BC in Ebers papyrus(the earliest collection of medical records).

II. Material & Methods

The present study was done in dept of forensic medicine in SCB MCH Cuttack Odisha to access trends , patterns and effects of fatal poisoning.From all dead bodies coming for postmortem examination , cases with history of suspected or confirmed poisoning and those persons declared dead on arrival at casualty and suspected to be a case of poisoning were selected.Out of total 2989 autopsies done in a period of 1 year from January 2016 to December 2016 , total 930 cases of death due to poisoning were selected . During autopsy procedure after opening of thoracic and abdominal cavity , stomach was dissected out and mainly involvement of the parts of stomach that is fundus , body and pylorus were noted.Mucosal changes of stomach – congestion , hemorrhage , erosion , prominent rugae , edema and colour changes were noted.Stomach along with its contents , piece of small intestine (30cm), piece of liver(500gm) , spleen and half of each kidney were collected and preserved in a saturated solution of common salt or rectified spirit(in cases of corrosive poisoning) and sent to regional FSL for chemical analysis. Snake bite cases being a type of accidental poisoning are also included in this study.To evaluate trends and patterns following criteria were considered - age , sex , region , occupation , literacy , marital status , route of poisoning , survival period , manner of poisoning , stomach mucosal appearances and type of poison.All the data collected from different sources were recorded in specially designed Performa for each case for further collective evaluation.

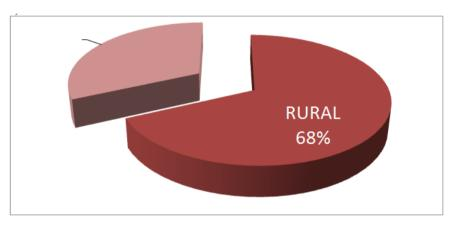
- A) **Results And Discussion Sex Wise Distribution** In the present study of total 930 fatal cases of poisoning, 492 were males and 438 were females with M : F = 1.12 : 1. Number of male victims marginally exceeded female victims which was consistent with studies by Ranjit K[1], Dalbir et al[2], Siwach et al[3], Sharma et al[4], Shaukat et al[5]. Only Samaria et al[6] have observed a female preponderance.
- B) Age Wise Distribution The most commonly affected age group was 40 to 50 years- 317 cases(34.08%) followed by 20 to 30 years 274 cases(29.46%) in contrary to reports by Dalbir et al, Shauket et al, who have found the most common age group to be 20 to 30 years.

C) Marital Status – In our study 766 cases (82.36%) were found to be married and 164 cases (17.63%) were unmarried which matched the findings of Gargi et al [7] and Sinha et al [8]. In 20 to 30 year age group married females(89) outnumbered the married males(69) where as in 30 to 50 years married males(254) far exceeded married females(153).

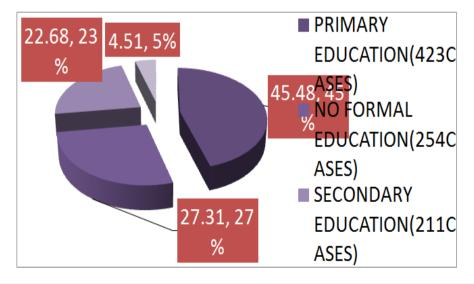
| AGE | MALE | | | FEMALE | | |
|-------------|------------|---------|-----------|------------|----------|-----------|
| | 492 | 52.90% | | 438 | 47.09% | |
| | MARRIED | | UNMARRIED | MARRIED | | UNMARRIED |
| | 414 84.14% | ó | 78 15.85% | 352 80.369 | % | 86 19.63% |
| | <7 YEARS | >7YEARS | | <7YEARS | >7 YEARS | |
| <20 YEARS | 3 | 0 | 9 | 21 | 8 | 22 |
| 63 6.77% | 25% | | 75% | 41.18% | 15.68% | 43.13% |
| 20-30 YEARS | 41 | 28 | 60 | 49 | 40 | 56 |
| 274 29.46% | 31.78% | 21.70% | 46.50% | 33.79% | 27.51% | 38.65% |
| 30-40 YEARS | 13 | 51 | 7 | 9 | 20 | 6 |
| 106 11.39% | 18.30% | 71.83% | 9.82% | 25.71% | 57.14% | 17.14% |
| 40-50 YEARS | 0 | 190 | 2 | 0 | 124 | 1 |
| 317 34.08% | | 98.95% | 1.04% | | 99.20% | 0.8% |
| 50-60 YEARS | 0 | 49 | 0 | 0 | 35 | 1 |
| 85 9.13% | | 100% | | | 97.22% | 2.77% |
| >60 YEARS | 0 | 39 | 0 | 0 | 46 | 0 |
| 85 9.13% | | 100% | | | 100% | |

D) Region - Out of 930 cases, 634 were from rural areas(68.17%) and 296 were from urban areas(31.82%). Somewhat similar urban rural representation is also reported by Siwach et al, Sharma et al who reported 74% cases in rural and 26% in urban areas.

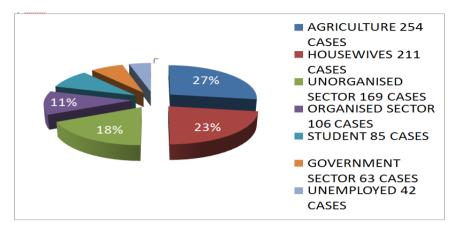
E)



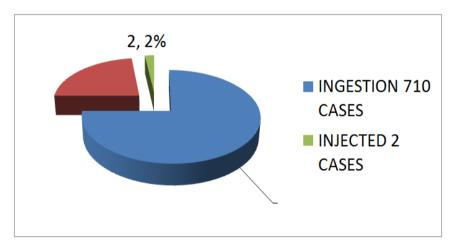
E)Educational Status – People with primary school education are more inclined to end their life with poison , 423 cases(45.48%) when compared to people with no formal education , 254 cases(27.31%). This particular observation echoes with the findings of Samaria et al.



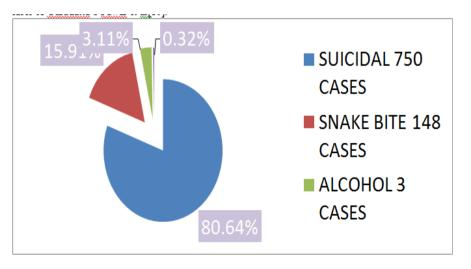
F)**Employment Status** – Ours being an agrarian society the highest (27.31%, 254 cases) ere noticed amongst persons engaged in agriculture, closely followed by housewives at 211 cases(22.68%). Farmers, farm labourers, unemployed and housewives form the bulk of the cases in our study which finds coherence in previous studies by Dalbir et al.



Route Of Poisoning - Commonest route was noticed to be ingestion which was 710 cases(76.34%) where as injectable route included 2 cases(0.21%) and 218 cases of snake bite (23.4%). According to Kishan R Siddapur et al[9] 93.8% cases were due to ingestion and 6.1% were accidental.



H) **Manner Of Poisoning** –Commonest manner of poisoning was suicidal 761 cases(81.82%) followed by accidental (16.23%) which included snake bite and alcoholism cases. Similar preponderance was observed in cases of Gurudatta S Pawar et al[10].



| ORGANOPHOSPHORUS | 279 | 64 | 16 |
|----------------------|--------|--------|--------|
| 359 CASES | 77.71% | 17.82% | 4.45% |
| ORGANOCHLORINE | 23 | 15 | 4 |
| 42 CASES | 54.76% | 35.71% | 9.52% |
| METALLIC/NONMETALLIC | 0 | 13 | 8 |
| 21 CASES | U | 61.90% | 38.09% |
| OLEANDER | 25 | 76 | 5 |
| 106 CASES | 23.58% | 71.69% | 4.71% |
| DHATURA | 24 | 6 | 13 |
| 43 CASES | 55.81% | 13.95% | 30.23% |
| SNAKEBITE | 126 | 20 | 2 |
| 148 CASES | 85.13% | 13.51% | 1.35% |
| ALCOHOL | 7 | 47 | 9 |
| 63 CASES | 11.11% | 74.60% | 14.28% |
| CORROSIVES | 74 | 11 | 0 |
| 85 CASES | 87.05% | 12.94% | Ŭ |
| DRUGS | 3 | 8 | 10 |
| 21 CASES | 14.28% | 38.09% | 47.61% |
| UNKNOWN | 23 | 7 | 12 |
| 42 CASES | 54.76% | 16.66% | 28.57% |
| | | • | |

Survival Period – Organophosphorus poisoning contributes to predominantly the highest number of deaths within few hours of poisoning, but when in percentage wise composition the corrosive acids have invariably been fatal within 2 days of consumption. The present study is similar with that of Gurudatta S Pawar et al who revealed most of the cases died within 12 hours of getting poisoned while some managed to survive until 24 hours and very few beyond 24 hours.

J) **Poison With History** - From the history elicited from the accompanying persons and from the police sources, involvement of various poisons are analyzed and it is found that "SULTAN" and "OLEANDER" are the commonest poisons preferably used. According to reports by Shashidhar C Mestri et al [11] metacide poisoning was commonest followed by Tik20.

| Unknown | 42 | 4.51% |
|----------------|-----|--------|
| Toilet Cleaner | 85 | 9.13% |
| Profen | 65 | 6.98% |
| N Thion | 24 | 2.58% |
| Orphate | 56 | 6.02% |
| Temper | 52 | 5.59% |
| Sulton | 101 | 10.86% |
| Terminator | 29 | 3.11% |
| Sindoor | 21 | 2.25% |
| Commando | 41 | 4.40% |
| Endo | 33 | 3.54% |
| Liquor | 63 | 6.77% |
| Dhatura | 43 | 4.62% |
| Oleander | 106 | 11.39% |
| Ativan | 6 | 0.64% |
| Valium | 11 | 1.18% |
| Alprax | 4 | 0.43% |

K) **Poison Through Chemical Analysis** – Chemical analysis of viscera indicated that insecticidal poisons were the commonest that is 414 cases(44.51%), out of which organophosphorus were 368 cases(88.88%) and organochlorines were 46cases(11.11%). Oleander was a distant second at 115cases(12.36%). Reports by Kishan R Siddapur et al[12] suggested the predominance of Organophosphorus poisoning followed by Organochlorines and aluminum phosphide.

| ETHYL ALCOHOL | 14 | 1.5% |
|----------------------|-----|--------|
| METHYL ALCOHOL | 49 | 5.26% |
| BARBITURATES | 5 | 0.53% |
| BENZODIAZEPINES | 21 | 2.25% |
| INSECTICIDAL | 414 | 44.51% |
| ALKALOIDAL | 43 | 4.62% |
| RODENTICIDAL | 3 | 0.32% |
| METALLIC | 27 | 2.90% |
| OLEANDER(GLUCOSIDAL) | 115 | 12.36% |
| HERBICIDAL | 2 | 0.21% |
| WEEDICIDAL | 4 | 0.43% |
| | | |

L) **Gross Stomach Mucosal Changes In Fatal** POISONING – Stomach mucosal appearances were congested, hemorrhagic, erosive, prominent rugae, edematous, specific colour in various fatal poisoning cases. It was noted that these mucosal changes were hardly seen individually and usually occurred in combinations. Kishan R Siddapur et al in his findings reported the increased occurrence of sub mucosal hemorrhages in various fatal poisonings, followed by erosiveness in alcoholic poisons with prominent rugosities of stomach mucosa with the use of corrosives. His result has matched with the present study.

Stomach being the reservoir in digestive tract (more contact period) - -- hence is affected more. Stomach is divided into 3 parts fundus, body, pylorus. Body and pylorus were predominately affected in most of the cases by the fact that the fluid pathway from esophagus occurs usually from lesser curvature to pylorus. Fundus being affected in rodenticidal poisoning due to reaction of phosphide with moisture producing phosphine gas. Severe spasm at the site of contact of poison promotes injury. The findings were consistent with Siddapur et al [13]. Gross findings of stomach mucosa makes provisional diagnosis of particular kind of poison, which when mentioned in FSL requisition, helps to decrease the time period for analysis of variety of poison.

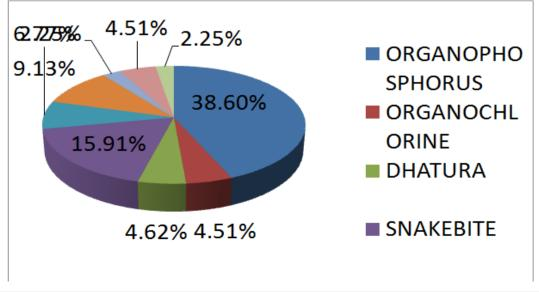
| | | | LOCALIS | LOCALISED | | | TOTAL | | | | |
|--------------------------------|--------------|-------------------|-------------|-------------|--------------|---------------|---------------|------------------|-----------------|---|---|
| | | | FUND U S | BODY | PYLOR US | | | | | | |
| ORGANOPHOSP HORUS 359 | 19 5.29% | 301 83.84 % | 2 0.58% | 9 2.64% | 29 8.52% | 300 88.23% | 340 94.70% | 0 | 0 | 0 | 0 |
| ORGANOCHLOR INE 42 | 3 7.14% | 35 83.33 % | 0 | 8 20.51% | 3 7.69% | 28 71.79% | 39 92.85% | 0 | 0 | 0 | 0 |
| METALLIC/NON METALLIC 21 | 6 28.57% | 14 66.66 % | 1 6.66% | 3 20% | 5 33.33% | 6 40% | 15 71.42% | 0 | 6 28.57 % | 0 | 0 |
| OLEANDER 106 | 15 14.15% | 91 85.84 % | 0 | 0 | 67 78.82% | 18 21.17% | 85 80.18% | 80 75.47 % | 0 | 0 | 0 |

Trends ,Patterns And Effects of Fatal Poisoning in Coastal Odisha

| DHATURA 43 | 2 4.65% | 39 90.69 % | 2 4.87% | 8 19.51% | 12 29.26% | 19 46.34% | 41 95.34% | 0 | 0 | 0 | 0 |
|---------------|---------------|------------------|-------------|--------------|--------------|--------------|--------------|------------------|------------------|------------------|--------------|
| UNKNOWN 42 | 4 9.52% | 38 90.47 % | 4 11.11% | 4 11.11% | 4 11.11% | 24 66.66% | 36 85.71% | 16 38.09 % | 12 28.57 % | 0 | 10 23.80% |
| ALCOHOL 63 | 5 7.93% | 58 92.06 % | 6 13.95% | 6 13.95% | 10 23.25% | 21 48.83% | 43 68.25% | 12 19.04 % | 49 77.77 % | 0 | 0 |
| CORROSIVES 85 | | | | | | | | 68 80% | 85 100% | 41 48.23 % | 83 97.64% |
| DRUGS 21 | 1 4.76% | 20 95.23 % | 0 | 10 55.55% | 5 27.77% | 3 16.66% | 18 85.71% | 14 66.66 % | 0 | 0 | 3 14.28% |
| SNAKEBITE 148 | 139 93.91% | 0 | 0 | 8 88.88% | 1 11.11% | 0 | 9 6.08% | 0 | 0 | 0 | 0 |

VARIETY OF POISO

| Stomach | List Of Poisor | ious Substand | :es | | | | | | | |
|------------------------------|-----------------------------|--------------------------|--------------------------------|-----------------|---------------|---------------|------------------|--------------|------------------|---------------|
| Colour Of Contents | Organo Phosphorus 359 | Organo Chlorine 42 | Metallic/Non Metallic 21 | Oleander 106 | Dhatura 43 | Alcohol 63 | Corrosives 85 | Drugs 21 | Snakebite 148 | Unknown 42 |
| Yellow | 0 | 0 | 0 | 81 76.41% | 6 13.95% | 11 17.46% | 0 | 0 | 0 | 3 7.14% |
| Green | 0 | 0 | 0 | 0 | 0 | 0 | 0 | 0 | 86 58.10% | 10 23.80% |
| Black | 250 69.63% | 4 9.52% | 0 | 0 | 0 | 5 7.93% | 57 67.05% | 0 | 0 | 4 9.52% |
| Red | 0 | 0 | 20 95.23% | 0 | 0 | 0 | 21 24.70% | 0 | 0 | 2 4.76% |
| White/Grey | 89 24.79% | 30 71.42% | 0 | 0 | 32 74.41% | 40 63.49% | 2 2.35% | 10 47.61% | 0 | 1 2.38% |
| Yello With Crus Lod | | 0 | 0 | 20 18.86% | 0 | 0 | 0 | 0 | 0 | 0 |
| Nons pecif: c Mixe | | 0 | 0 | 0 | 3 6.97% | 3 4.76% | 0 | 5 23.80% | 0 | 15 35.71% |
| Empty | 20 5.57% | 8 19.04% | 5 4.71% | 5 4.71% | 2 4.65% | 4 6.34% | 5 5.88% | 6 28.57% | 62 41.89% | 7 16.66% |



| 5 | List Of Po | isonous S | ubstances | | | | | | | |
|------------------------------------|---------------------------------|----------------------------------|------------------------------------|---------------------|-------------------|-------------------|----------------------|------------------|----------------------|-------------------|
| Colour Stomach Contents | Organo Phospho rus 359 | Organ Q Chlori ne 42 | Metallic/ Non Metallic 21 | Olean der 106 | Dhatu ra 43 | Alcoh ol 63 | Corrosi ves 85 | Drug s 21 | Snakeb ite 148 | Unkno wn 42 |
| Yellow | 0 | 0 | 0 | 81 76.41 % | 6 13.95 % | 11 17.46 % | 0 | 0 | 0 | 3 7.14% |
| Green | 0 | 0 | 0 | 0 | 0 | 0 | 0 | 0 | 86 58.10% | 10 23.80% |
| Black | 250 69.63% | 4 9.52% | 0 | 0 | 0 | 5 7.93 % | 57 67.05% | 0 | 0 | 4 9.52% |
| Red | 0 | 0 | 20 95.23% | 0 | 0 | 0 | 21 24.70% | 0 | 0 | 2 4.76% |
| White/G rey | 89 24.79% | 30 71.42 % | 0 | 0 | 32 74.41 % | 40 63.49 % | 2 2.35% | 10 47.61 % | 0 | 1 2.38% |
| Yellow With Crushed Seeds | 0 | 0 | 0 | 20 18.86 % | 0 | 0 | 0 | 0 | 0 | 0 |
| Nonspe cific Mixed With | 0 | 0 | 0 | 0 | 3 6.97 % | 3 4.76 % | 0 | 5 23.80 % | 0 | 15 35.71% |
| Empty | 20 5.57% | 8 19.04 % | 5 4.71% | 5 4.71% | 2 4.65 % | 4 6.34 % | 5 5.88% | 6 28.57 % | 62 41.89% | 7 16.66% |

| | LIST OF POI | SONOUS SU | BSTANCES | | | | | | |
|-----------------------------------|---------------------------------|------------------------------|------------------------------|-------------------------|-----------------------|--------------------------|-----------------------|-------------------------|----------------------|
| opour | ORGANOP HOSPHOR US 359 | 0RGANO CHLORI NE 42 | METAL/ NONMET AL 21 | OLE AND ER 106 | DHA TUR A 43 | SNA KEBI TE 148 | ALC OHO L 63 | COR ROSI VE 85 | DR UG S 21 |
| DANADAR/KER OSENE/GARLIC KY | 187 52.08% | 0 | 0 | 0 | 0 | 0 | 0 | 0 | 0 |
| VARNISH | 144 40.11% | 25 59.52% | 0 | 0 | 0 | 0 | 0 | 0 | 0 |
| PUNGENT | 28 7.79% | 10 23.80% | 15 71.42% | 58 54.71 % | 3 6.97 % | 0 | 10 15.87 % | 0 | 2 9.5 2% |
| NONSPECIFIC CHEMICAL LIKE | 0 | 0 | 0 | 0 | 0 | 0 | 2 3.17 % | 10 11.76 % | 16 76. 19 % |
| SOUR | 0 | 0 | 0 | 0 | 0 | 0 | 48 76.19 % | 0 | 0 |
| NO ODOUR | 0 | 7 16.66% | 6 28.57% | 48 45.28 % | 40 93.02 % | 148 100% | 3 4.76 % | 75 88.23 % | 3 14. 28 % |

III. Summary And Conclusion

Since decades males are exposed to stress, strain and occupational hazards to a greater extent. Being married they are more liable of taking their own lives because of financial burden.Poverty, unemployment, early marriage, illiteracy, unresolved psychological problems are major stress factors responsible for high incidence of suicidal deaths in rural areas. Easy availability of poisons made them easy victims.Ingestion is the most convenient way in poisoning. Medical and paramedical professionals and drug addicts are more familiar with injectable poisons. The inference of manner of death was based on history given either by police or relatives. However there are numerous factors determining gross mucosal findings of stomach - quantity and quality of poison, biological factors, full or empty stomach, treatment intervention and the postmortem interval.Incidence, morbidity and mortality due to poisoning can be possibly curtailed by strict vigilance over the sale and distribution of poisons, educating the users regarding the safety measures, good treatment facilities at rural areas and establishing poison information centers. The education of public as regards to carrying poison bottle consumed and information leaflet to the hospital helps the doctor to initiate proper treatment and use of specific antidote.

Bibliography

- [1]. Kanchan T, Menezes RG. Suicidal poisoning in Southern in India: Gender differences. J Forensic Leg Med. 2008;15:7-14.
- [2]. Cairans FJ, Koelmeyer TD, Smeeton WM. Deaths from drugs and poisons. N Z Med J.1982;96:1045-8.
- [3]. Tendon SK, Qureshi GU, Pandey DN, Aggrawal A.A profile of poisoning cases admitted in S N Medical College and Hospital Agra.J Forensic Med Toxicol. 1996;13:10-2.
- [4]. Senewiratne B, Thambipillai S. Pattern of poisoning in a developing agricultural country.Br J Prev Soc Med. 1974;28:32-6.
- [5]. Jamil H. Acute poisoning: A review of 1900 cases J Pak Med Asso. 1990;40:131-3
- [6]. Singh S, Sharma BK, Wahi PL.Spectrum of acute poisoning in adults J Assoc Physicians India.1984;32:561-3
- [7]. Sharma BR, Harish D, Sharma V, Vij K.Poisoning in Northern India: Changing trends, causes and prevention There of .Med Sci Law.2002;42:251-7

Thank you

*Dr. Deepali Prusty. "Trends ,Patterns And Effects of Fatal Poisoning in Coastal Odisha." IOSR Journal of Dental and Medical Sciences (IOSR-JDMS) , vol. 16, no. 09, 2017, pp. 11–18.