Effect of Corticosteroids on the clinical course of severe Community-Acquired Pneumonia.

Dr A prem Kumar MD,professor,GHCCD,AMC ,visakhapatnam.
Dr k venkata Ramana MD,Assistant professor,AMC, visakhapatnam.
Dr S praveena MD,Assistant professor,AMC,visakhapatnam.
Dr Y Madhuri PG, Dr pragnayaPG, Dr udayakumari PG
Dr M.sravan PG,Dr poojitha PG,Dr indupriya PG

Corresponding author: Dr k venkatakrishna PG

Date of Submission: 06-01-2020 Date of Acceptance: 21-01-2020

I. Introduction

- Community-Acquired Pneumonia (CAP) is a common and serious infectious disease associated with high morbidity and mortality.
- It is the sixth leading cause of death and the most common infectious cause of death worldwide .
- Despite effective antibiotic therapy, about 12–36% patients admitted to the intensive care unit (ICU) with severe CAP die within a short time.

II. Materials And Methods

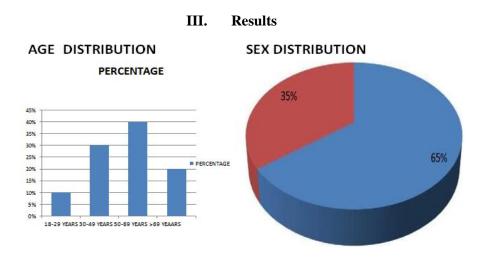
- Study design -Hospital based Cross sectionalstudy.
- Study setting—Government Hospital for chest and communicable diseases, Visakhapatnam, Andhrapradesh.
- Sample size A total of 60 patients were enrolled based on the inclusion and exclusion criteria.

Inclusion criteria:

- 1) clinical symptoms suggestive of community acquired pneumonia: Acute onset of cough (with or without sputum, fever ,pleuritic chest pain,dyspnea
- 2) consolidation on chest radiograph.
- 3) Age 18 years or older.

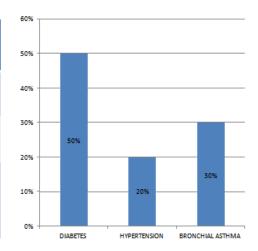
Exclusion criteria:presence of severe immunosupression(HIV infection, use of immunosuppressants), malignancy, pregnancy or Breast feeding

- The AntibioticAlone group (n=30)givenantibiotic injections for 5 days.
- The steroid with Antibioticgroup (n=30) given injection Methyl prednisolone 1mg /kg body weight for 5 days along with antibiotics.



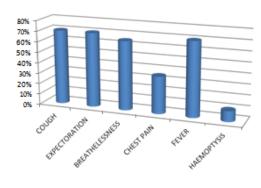
CO MORBIDITIES

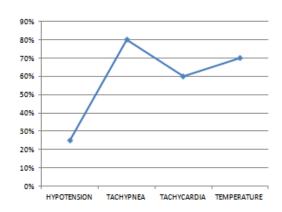
Co morbidities	Total No of patients 60
DIABETES	30(50%)
HYPERTENSION	10(20%)
BRONCHIAL ASTHMA	20(30%)



SYMPTOMS

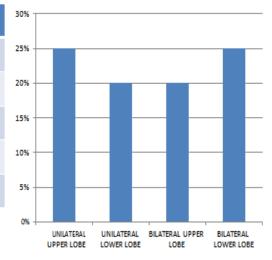
SIGNS



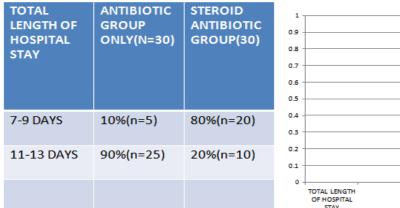


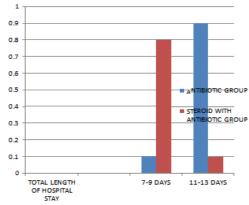
CHEST X RAY FINDINGS

X RAY FINDINGS	PERCENTAGE
U/L UPPER LOBE	25%
U/L LOWER LOBE	20%
B/L UPPER LOBE	20%
B/L LOWER LOBE	35%



TOTAL LENGTH OF HOSPITAL STAY





LENGTH OF ICU STAY

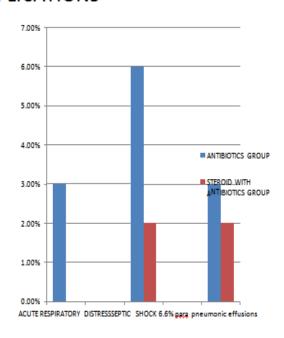
LENGTH OF ICU STAY	ANTIBIOTIC GROUP ONLY (N=30)	STEROID ANTIBIOTIC GROUP(N=30	90% 80% 60% 60%
5-7 DAYS	10%(n=5)	90%(n=25)	40% STEROID WITH ANTIBIOTICS GROUP ANTIBIOTICS GROUP
8-10 DAYS	90%(n=25)	10%(n=5)	20% 10% 0% 5-7 DAYS 8-10 DAYS

DURATION OF NON INVASIVE VENTILATION

DURATION	ANTIBIOTICS GROUP(30)	STEROID WITH ANTIBIOTIC GROUP(30)	100% 90% 80% 70%
5 TO 7 DAYS	10%(n=10)	95%(n=25)	50% ANTIBIOTIC GROUP STEROID WITH ANTIBIOTIC GROUP
10 -13 DAYS	90%(n=25)	5%(n=5)	30% 20% 10% 5 TO 7 DAYS 10 TO 13 DAYS

COMPLICATIONS

COMPLIC ATIONS	ANTIBIOTICS GROUP(N=3 0)	STEROID WITH ANTIBIOTI GROUP(N= 30
ARDS	3%	0%
SEPTIC SHOCK	6%	2%
PARAPNE UMONIC EFFUSIO N	3%	1%



MORTALITY

MORTALITY	ANTIBIOTICS GROUP Only (N=30)	STEROID WITH ANTIBIOTICS GROUP(N=3 0)	14.50%
PRESENT	12%(n=4)	2%	13.00% - STEROID WITH ANTIBIOTICS
			12.50% — ANTIBIOTICS GROUP
			12.00%
			11.50%
			11.00% PRESENT

IV. Discussion

- Community acquired pneumonia more common in age group 50-69 years(40%).
- Community Acquired pneumonia clinically presents with Expectoration (70%), Fever (70%, Breathe lessness (65%), Chest pain (35%) & Haemoptysis (10%)
- Signs elicitedin severe CAP are Tachpnoea (80%), Temperature (70%), Tachycardia (60%), Hypotension (25%).
- In My study community acquired pneumonia commonly affects upperlobe unilateral (25%), Bilateral lower lobe (35%).
- In My study Total length of hospital stay in steroid group is 7-9 days(80%),in Antibiotic group 11-13 days(90%)

- Length of ICU stay in Steroid with Antibiotic group is 5-7 days(90%),in Antibiotic group 8-10 days(90%) in our study
- Duration of Non invasiveventilation is 5-7 days(95%) in Steroid with Antibiotic group ,10-13 days (90%) in Antibiotic group .
- Complications like ARDS,Septic shock ,parapneumonic effusions more common in Antibiotic group compared to Steroid group in my study.
- Mortality rate 12% in Antibiotic alone group,2% in Steroid with Antibiotic group.

V. Conclusion

- The Length of hospital stay in severe Community acquired pneumonia treated with Steroids with Antibiotics is low compared to Antibiotics alone.
- The Length of ICU stay Community acquired pneumonia treated with Steroids with Antibiotics is low compared to Antibiotics alone.
- Complications like ARDS, Septic shock more common in Antibiotic group in our study
- Duration of Noninvasive ventilation is low in Steroid with Antibiotics group compared to Antibiotic group only in severe Community Acquired pneumonia.
- Mortality rate is low in Steroid with Antibiotics group compared to Antibiotic group in our study

References

- [1]. Confalonieri M, Urbino R, Potena A, et al. Hydrocortisone infusion for severe community- acquired pneumonia: a preliminary randomized study. Am J Respir Crit Care Med 2005; 171: 242–248.
- [2]. Monto'n C, Ewing S, Torres A, et al. Role of glucocorticoids on inflammatory response in nonimmunocompromised patients with pneumonia: a pilot study. Eur Respir J 1999; 14: 218–220
- [3]. Almirall J, Bolibar I, Vidal J, et al. Epidemiology of community-acquired pneumonia in adults: a population based study. Eur Respir J 2000; 15: 757–763.
- [4]. Örtqvist A, Hedlund J, Wretlind B, Carlström A, Kalin M: Diagnostic and prognostic value of Interleukin-6 and C-reactive protein in communityacquired pneumonia. Scand J Infect Dis 1995, 27:457-462.

Dr k venkatakrishna PG. "Effect of Corticosteroids on the clinical course of severe Community-Acquired Pneumonia". *IOSR Journal of Dental and Medical Sciences(IOSR-JDMS)*, 19(1), 2020, pp. 37-41.