# Welding Slag Clear Machine with Kinematic Linkage Indexer

<sup>1</sup>Akshay Mahale, <sup>2</sup>Madhavrao Londhe, A. J. Patil

<sup>1,2,3</sup>(Mechanical, Smt. Kashibai Navale College of Engineering Pune Vadgaon (BK), University of Pune, India)

**Abstract :** Welding slag is a form of slag or vitreous material produced as a byproduct of some arc welding processes, most specifically Shielded metal arc welding, Submerged arc welding, and Flux-cored arc welding. Slag is the leftover remains of the **weld process** that is a result of the **flux** having done its job. Slag is formed from the **flux**, decomposing into either a shielding gas, or deoxidizers, which form molten compounds that cover the weld while it cools to prevent oxidation of the freshly formed weld. (Welding flux is a combination of carbonate and silicate materials used in welding processes to shield the weld from atmospheric gases. When the heat of the weld zone reaches the flux, the flux melts and out gasses. The gases produced push the atmospheric gas back, preventing oxidation. ) Slag is great for protecting the weld while it cools, but once it has done its job, it has to be removed before the next pass. So, there are many ways to remove **welding slag**, but the most common method in years past was with a Chipping Hammer. But chipping hammer can damage the weld face leaving tiny marks where the weld can fail. The chipping hammer is great for general purpose welding, when combined with a wire brush, results are generally good. ....hence there is need of a special purpose machine to remove slag from welded components.

Keywords: Weld slag, wire brush, Welding Slag Clear Machine with Kinematic Linkage Indexer

I.

# 1.1manual Metal Arc Welding:

Manual metal arc welding (MMAW) or shielded metal arc welding (SMAW) is the for long time and most widely used process being used for fabrication. The arc is struck between a flux covered stick electrode and the work-pieces. The work-pieces are made an important part of an electric circuit, known as welding circuit. It includes welding power source, welding cables, electrode holder, earth clamp and the consumable coated electrode. Figure 1.1 Shows details of welding circuit

Introduction

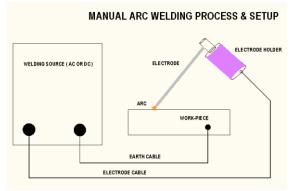


Fig. 1.1. Manual arc welding process and setup

## 1.2. Important Terminology In Welding Process:

Welding: A joining process that uses high temperature, pressure, and/or chemicals to fuse two materials together permanently for long time.

**Welder:** Either the person who performs a weld task or the power source that provides the electricity needed to perform an arc weld. Printed materials may use both meanings of the term.

**Electric Arc:** The area in which electricity jumps from the electrode to the work-piece. The high temperatures generated by the arc melts the base metals get melted.

Electrode: A device that conducts electricity. In welding, the electrode also can act as the filler metal

Flux: A non-metallic material used to protect the weld puddle (small pool of liquid metal) and solid metal from atmospheric contamination

**Flux-Cored Arc Welding:** An arc welding process that uses a continuously fed consumable electrode that contains flux in a hollowed-out center. It is also referred to as FCAW.

Slag: Cooled flux that forms on top of the bead. Slag protects cooling metal and is then chipped off.

Arc welding is a one of type of welding that uses a welding power supply to create an el

And the base material to melt the metals at the welding point. They can use either direct (DC) or alternating (AC) current and consumable or non-consumable electrodes. The welding region is usually protected by some type of shielding gas, vapor or slag. Arc welding processes may be manual, semi-automatic or fully automated.

#### 1.3 Main Function of Weld Slag:

- It shields the high temperature metal from atmospheric contaminants that may weaken the weld joint.

- Slag can also be globules (drop) of molten metal that are expelled from the joint and then re solidify on the metal surface.

- It protects the weld (in form molten metal) from oxidation and slows down the rate at which the weld cools.

- It also helps to prevents brittleness of the metal.

## 1.4 Why It Is Removed?

Slag does not help to cause strength or protection of metals after the welding process; it is waste material. Removal of the slag is necessary for four reasons:

- Ability to inspect the quality of the weld area;
- Aesthetics, or ergonomically appearance;
- If a second layer or pass of welding is to be made on top of the first;
- To clean and clear unpleasant the surface for coatings such as paint or oil.
- If a second layer or pass of welding is to be made on top of the first;
- To clean and clear unpleasant the surface for coatings such as paint or oil.

Welding slag is in a manner that is usual gray, brown, or a charcoal black in color. It can be mainly of determiner different oxides and it differs according to manufacturer. It can be thick or it can be paper thin. . Some will release easily, and others will cling to the weld until it is etched with chemical or driven off by unpleasantly rough mechanical means. Slag is great for protecting the weld (heating surfaces) while it cools, but once it has done its job; it has to be removed before the next pass. So, there are many former ways to remove welding slag, but the most familiar type in years past was with a chipping hammer. A chipping hammer is a pencil like structure hammer that uses a flat surface blade on one end and on the other end, it forms a point. But the problem with using a chipping hammer presents is that it can damage the weld face leaving tiny marks or impact where the weld joint can fail. The chipping hammer is great for general purpose welding when **combined with a wire brush**, results are generally good. **....hence there is need of a special purpose machine to remove slag from welded components**.

## II. Why We Are Using Wire Brush?



Fig. 2.Wire Brush

A wire brush attaches to your drill. The bristles are made of stiff wire and as the drill spins, these bristles clean rust and paint off of metallic objects. A wire brush works moderately quickly, a wire brush will work on surfaces that aren't flat (unpleasant) and can be best when you have to clean areas of intricate metal work. This is because a wire brush can be forced into nooks and crannies that a needle gun wouldn't be able reach. The size of the wheel also makes it more flexible for small areas. Depending on what you're stripping, a wire brush can be an excellent complement to a needle gun.

The chipping hammer is great for general purpose welding when **combined with a wire brush**, results are generally good. ....hence there is need of a special purpose machine to remove slag from welded components.

#### III. Welding Slag Clear Machine With Kinematic Linkage Indexer

# STATEMENT:

"....To produce an elegant look on the welded work piece of any shape by removing slag in an efficient and smart way ...."

## -OBJECTIVES:

- 1. Design development and manufacturing of variable speed, geared type rotary wire brush cleaner mechanism with horizontal (to-fro) stroke adjustment & feeder mechanism based on pneumatic circuit.
- Design development and manufacturing of work-piece holding fixture arrangement, work -piece 2. indexing mechanism using kinematic four-bar linkage mechanism with uni-directional clutch arrangement ....
- 3.

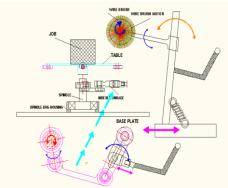


Fig. 3.1. Elementary model of weld slag remover machine

## I.1. What Is To Be Developed?

The machine comprises of basically five sub-assemblies, namely;

- Wire Brush Rotational Head: It comprises of a variable speed motor of 100 watt, 0 to 6000 rpm, 1. connected to a single stage gearbox to get required torque amplification. This is a single unit assembly and it is mounted on the brush feeder mechanism.
- 2. Brush Feeder Linkage: Brush feeder linkage makes the rotating brush to move to and fro with respect to the work-piece. The assembly comprises of a linear guide at the bottom, wire brush feeder bar. The wire brush rotational head is mounted on to the brush feeder bar.

Slide Arrangement: The slide is provided with the view to center the job, to accommodate various sizes and shape of work-piece. When the hand wheel rotated, it will rotate the screw and nut will

- 1. Slide to move the work-table thereby adjusting the work-gap between the wire brush and work-piece.
- Work-piece Indexing Mechanism: The work-piece indexing mechanism is an innovative concept for 2. indexing various shapes and sizes of work-piece for slag removal applications. It comprises of the top work table that primarily holds work-piece - fix Turing can be done using single bolt at center. Table is mounted on the spindle that carries the four bar linkage output at its lower end. The four bar linkage is used to index the work-piece to the required angle. This mechanism takes into account the fact that in a four bars linkage if we change the crank length the degree of oscillation of the output link changes. Hence the crank is slotted in the above mechanism to vary the crank length. Mechanism is operated using a pneumatic cylinder. This makes indexing fast and accurate.

Elementary model of the linkage is as shown below,

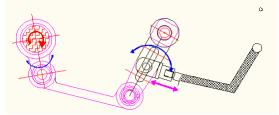


Fig. 3.2. Elementary Model of Indexing Mechanism

This linkage mechanism replaces the servo DC motors with encoder and de-coder arrangement used in the automatic machines to carry out the same indexing activity....thus makes a considerable saving in budget for machine.

## IV. Conclusion:

The linkage mechanism replaces the servo DC motors with encoder and de-coder arrangement used in the automatic machines to carry out the same indexing activity. This makes a considerable saving in budget for machine. A wire brush will work on surfaces that aren't flat and can be best when you have to clean areas of intricate metal work. This is because a wire brush can be forced into nooks and crannies that a needle gun wouldn't be able reach. The size of the wheel also makes it more flexible for small areas. Depending on what you're stripping, a wire brush can be an excellent complement to a needle gun. A wire brush works fairly quickly. This machine requires less space, hence most suitable for small industries. It is semi-automatic machine giving more accurate results. It requires less skilled persons and provides more safety to human than chipping hammer.

#### References

#### Books:

[1]. "P S G DESIGN DATA" Compiled by Faculty of Mechanical Engineering PSG College of Technology

[2]. "DESIGN OF MACHINE ELEMENTS" by V B Bhandari Tata McGraw-Hill Education, 2010

#### **Journal Papers:**

- [3]. "Slag-Metal Reactions in Arc Welding," By Belton, C. R., Moore, J., and Tankins, Welding journal, 42 (7), July 1963, Research Suppl., pp. 289-s to 297-s.
- [4]. "Gas/Metal/Slag Reactions in Submerged Arc Welding Using CaO-AI203 Based Fluxes" By T. Lau, G. C. Weatherly And A. MC Lean, Supplement to Welding Journal, Feb 1986 Sponsored by the American Welding Society and the Welding Research Council
- [5]. "Novel Method of Productivity Improvement and Waste Reduction Through Recycling of Submerged Arc Welding Slag" By Dalgobind Mahto, Anjani Kumar Jordan Journal of Mechanical and Industrial Engineering Sept 2010
- [6]. "Ferrite Vein Cracking in Electro slag Welds" By J. A. Davenport, B.-N. Qian, A. W. Pense And R. D. Stout, Supplement to Welding Journal, Dec 1981 Sponsored by the American Welding Society and the Welding Research Council

#### **Other Networking Sides:**

[7]. http://www.engineershandbook.com

[8]. http://www.engineeringtoolbox.com