Effectiveness of Structure Teaching Programme for Diabetic Client on Diabetes Mellitus at Diabetic Clinics

Itishree Biswal 1*, Asokan.R2*

¹Assistant Professor, Lord Jagannath Mission's College of Nursing, Bhubaneswar, Odisha.
²Associate Professor, Department of Medical surgical Nursing, Kalinga Institute of Nursing Sciences, Kalinga Institute of Industrial Technology Deemed to be University, Bhubaneswar, Odisha, India.

Corresponding Author: Asokan. R

Abstract: A study was conducted to assess the effectiveness of structure teaching programme for diabetic client on diabetes mellitus at the diabetic clinics of SCB Medical College &Hospital, Cuttack, Odisha. Objective: To evaluate the effectiveness of structured teaching programme on diabetes mellitus among diabetic clients. Methodology: One group pre-test post-test design was used and 60 diabetic client who attend the diabetic outpatient department was selected as a sample by using the Simple random sampling method (lottery method). The study setting was diabetic clinics of SCB Medical College & Hospital, Cuttack, Results: Majority 24(40%) samples belong to the age group of year 36-40, maximum 35(58.33%) were male gender, Highest number of 60(100%) samples were Hindus, 54 (90%) were married, Half of the 30(50%) mothers were illiterate, 31(51.66%)most clients were monthly income more than Rs.8,000/-, 31(51.66%) clients in belong to Daily wage, highest 29(48.33%) of diabetic client belongs to the nuclear family, majority of diabetic client 53(88.33%) were both vegetarian and non-vegetarian, maximum of diabetes client were mild physical activity 26(43.33%), majority 52(86.66%) samples had no history of diabetes, majority 47(78.33%) samples had information of diabetes mellitus from relatives. 35 (58%) of diabetes client had inadequate knowledge on diabetes mellitus, After implementation of STP overall knowledge reveals that 51 (85%) of diabetic client had adequate knowledge on diabetes mellitus, Overall pre-test mean knowledge score was 11.42 with mean percentage 29.45% (SD 5.05) and the overall post-test mean knowledge score is 25.27 with mean percentage 80.77% (SD 5.74). The mean enhancement between pre-test and post-test mean percentage score was 51.32% and the obtained paired't' value is 25.36 which was significant at p<0.001 level. There was no statistically significant association found between level of knowledge and selected demographic variables. Conclusion: The study was concluding that the present study emphasizes on enhancement regarding knowledge and developing positive attitude towards diabetes mellitus. In order to achieve this, the nurses as an educator should focus on diabetes mellitus and strengthens subjects in the nursing curriculum.

Key Words: Structure Teaching Programme, Diabetic client, Diabetes Mellitus

Date of Submission: 24-02-2018 Date of acceptance: 12-03-2018

I. Introduction

Diabetes mellitus is a group of metabolic disorder arising either due to relative or absolute deficiency of a digestive hormone called insulin or inability or resistance of body cells to use the available insulin. Diabetes mellitus is a silent disease and is now recognized as one of the fastest growing threats to public health in almost all countries of the world.¹

Diabetes is a chronic public health problem, and it is now growing as an epidemic in both developed and developing countries. India leads the world today with the largest number of diabetes in any given country followed by China and USA.

Diabetes is becoming more common in the world. Every day, every 21st seconds someone is diagnosed with diabetes. Around 40-70% of population is affected by foot ulcer. Many serious complications such as kidney failure or blindness, can affect individuals with diabetes.³

Diabetes mellitus is a global public health issue. Millions of people all over the world suffer from this lifelong condition. As per the global projections by international diabetes federation (IDF) the number of diabetes patients has risen sharply in recent years.⁴

Indian has the highest number of diabetes in the world. By next year, the country will be home to 50.8 million diabetes, making if the worlds unchallenged diabetes capital and the number is expected to go up to 87 million-8.4% of the countries adult population by 2030.⁵

The alarming increasing in the number of diabetes patients in developing state like Odisha is a matter of deep concern. More than 1500 new diabetes patients have been detected at a camps organized in the rural

areas of Nayagarh, Keonjhar and Muyurbhanj districts by Kanungo Institute of diabetes specialties (K.I.D.S) during last one month.⁶

Recently, 250 persons amongst 600 have been identified as diabetic in the diabetes screening camp at Rairnagpur the tribal-mineral rich area of the State. Most of the newly detected diabetes patients belong to lower middle class families and their economic status compels them to avoid intensive treatment. Ignorance and lack of information makes a diabetic Vulnerable to complications and the treatment becomes costlier.⁶

Diabetes mellitus is becoming an increasing important issue in insurance medicine. The number of people with diabetes is increasing due to population growth, aging, urbanization and increasing prevalence of obesity and physical activity. Quantifying the prevalence of diabetes and the number of people affected by diabetes, now and in the future, is important to allow rational planning and allocation of resources.⁷

Diabetes is an 'ice berg disease .Although it increases in both the prevalence and incidence of non-insulin dependent diabetes occurred globally, they have been especially dramatic in societies .,in newly industrialized countries and in developing countries .Currently the number of cases a diabetes worldwide is estimated to around 150 million. This number is predicted to be doubled by the year 2025 .A prevalence rate of about 5.4% with the greatest number of cases being expected in China and India. By 2030 as much as 9% of the population would be diabetic.⁸

Diabetes can affect nearly every organ in the body. Diabetes related complications are coronary artery disease, peripheral vascular disease, stroke, neuropathy, dental ailments, gangrene, retinopathy, nephropathy and skin disease.

People with diabetic are 2 times more likely to develop blindness, 17 times more likely to develop kidney disease, 30 -40 times more likely to undergo amputation ,2-4 times more likely to suffer a stroke than non-diabetics ,Women with diabetic are at 7 times more likely to have heart disease. Heart disease is more diffused in diabetics who are also more prone to silent attacks, as they experience no pain associated with an attack because of diabetic neuropathy. ¹⁰

Theevidencedfrom the literatureshows that themanagement of diabeticamong diabetes mellitus patients are poor due to lack of knowledge. At the same timeon further assessmentit was found that due to carelessness and lack of knowledge the diabetes mellitus patients neglect to take care of themselves; as a result succumb to various complications. From various literature reviews, it is clear that a Planned Teaching Programme would help to impart knowledge to patients regarding foot care, exercises, diet, and prevention of complications.

II. Methodology

One group pre-test post-test design was used and 60 diabetic client who attend the diabetic outpatient department was selected as a sample by using the Simple random sampling method (lottery method). The study setting was diabetic clinic of SCB Medical College & Hospital, Cuttack. In this study, a structured questionnaire was prepared to assess the knowledge on diabetes mellitus among diabetes client. The reliability of tool was established by testing the internal consistency. The internal consistency was assessed by using test retest technique. The reliability of the structured questionnaire was r = 0.86.

III. Results

Description of the demographic variable.

Majority 24(40%) samples belongs to the age group of year 36-40, maximum 35(58.33%) were male gender, Highest number of 60(100%) samples were Hindus, 54 (90%) were married, Half of the 30(50%) mothers were illiterate, 31(51.66%)most clients were monthly income more than Rs.8,000/-, 31(51.66%) clients in belong to Daily wage, highest 29(48.33%) of diabetic client belongs to the nuclear family, majority of diabetic client 53(88.33%) were both vegetarian and non-vegetarian, maximum of diabetes client were mild physical activity 26(43.33%), majority 52(86.66%) samples had no history of diabetes, majority 47(78.33%) samples had information of diabetes mellitus from relatives.

DOI: 10.9790/1959-0701105561 www.iosrjournals.org 56 | Page



Graph- 1:- Frequency and percentage distribution of study population according to Age.

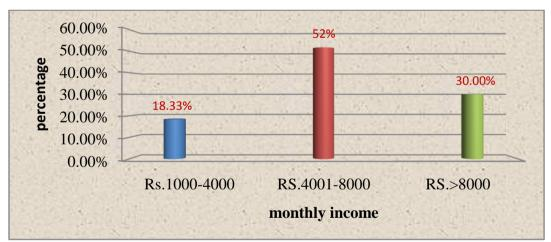
(n=60)

Marital status	Frequency	Percentage
Married	54	90%
Unmarried	5	8.33%
Widow	1	1.66%

Table1:- Frequency and percentage distribution of study population according to marital status. (n=60)

Educational status	Frequency	Percentage
Illiterate	30	50%
Primary	19	31.66%
Secondary	6	10%
Degree /diploma	2	3.33%
Postgraduate/above	3	5%

Table 2:- Frequency and percentage distribution of study population according to their Education.



Graph-2:- Frequency and percentage distribution of study population according to their monthly income.

(n=60)

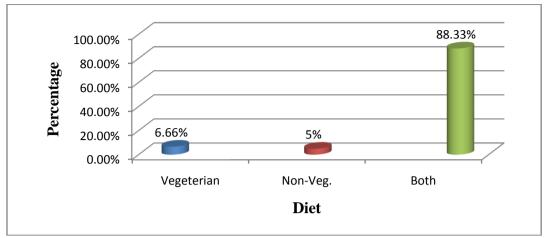
Occupation	Frequency	Percentage
Daily wage	31	51.66%
Business	9	15%
Private employee	7	11.66%
Govt.employee	13	21.66%

Table 3:- Frequency and percentage distribution of study population according to occupation.

(n=60)

Type of family	Frequency	Percentage
Nuclear family	29	48.33%
Joint family	23	38.33%
Extended family	8	13.33%

Table 4:- Frequency and percentage distribution of study population according to Type of family.



Graph-3:- Frequency and percentage distribution of study population accords to Diet.

(n=60)

		()
Physical activity	Frequency	Percentage
Sedentary	10	16.66%
Mild	26	43.33%
Moderate	6	10%
Heavy	18	30%

Table 5:-Frequency and percentage distribution of study population according to physical activity.

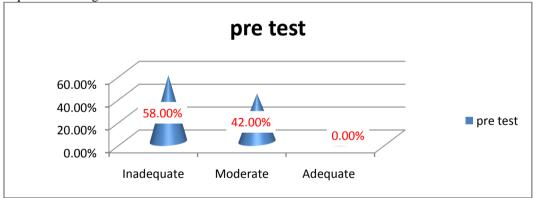
(n=60)

Family history	Frequency	Percentage
Yes	8	13.33%
No	52	86.66%

Table 6:- Frequency and percentage distribution of study population according to their family history.

Post-test overall knowledge score of the diabetic client regarding diabetes mellitus.

Pretest knowledge of study population shows that 35 (58%) of diabetes client had inadequate knowledge on diabetes mellitus, 25 (42%) of had moderately adequate knowledge and none of diabetic client have adequate knowledge on diabetes mellitus.



Graph-4:- pretest overall knowledge score of the diabetic client regarding diabetes mellitus.

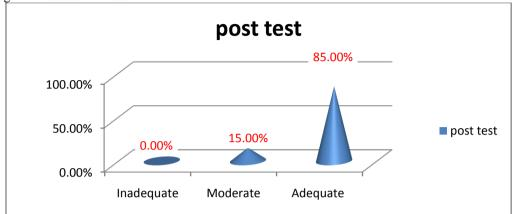
Mean, Standard deviation and Mean percentage of knowledge on diabetic client.

Knowledge level	MaxScore	Mean	SD	Mean score %
Introduction 6		1.61	0.86	10.16
Types	3	1.28	0.38	5.33
Causes	5	1.46	1.07	29.2
Clinical feature	3	1.45	1.02	48.33
Diagnostic evaluation	5	2.31	1.37	46.2
Management	8	3.03	1.09	37.87
complication	5	1.28	0.93	25.6
Total knowledge	35	11.42	5.05	29.45

Table 7:- Mean, Standard deviation and Mean percentage of pre-test knowledge level of diabetic client regarding diabetes mellitus.

Post-test overall knowledge score of the diabetic client regarding diabetes mellitus.

Post-test overall knowledge score reveals that 51 (85%) of diabetic client had adequate knowledge on diabetes mellitus, 9(15%) of moderately adequate knowledge and none of diabetic client have inadequate knowledge on diabetes mellitus.



Graph-5:- post-test overall knowledge score of the diabetic client regarding diabetes mellitus.

Distribution diabetic client according to their knowledge on diabetes mellitus after implementation of STP

	, L	,11.		
Knowledge level	MaxScore	Mean	SD	Mean score %
Introduction of diabetes	6	4.97	0.74	82.83
mellitus.				
Types	3	2.61	0.70	87
Causes	5	4.08	1.10	81.6
Clinical feature	3	2.65	0.38	88.33
Diagnostic evaluation	5	3.3	1.03	66
Management	8	6.85	1.36	85.62
complication	5	3.81	0.83	76.2
Total knowledge	35	25.27	5.74	80.77

Table 8:- Distribution diabetic client according to their knowledge on diabetes mellitus after implementation of STP.

Effectiveness of structure teaching programme.

(n=60)

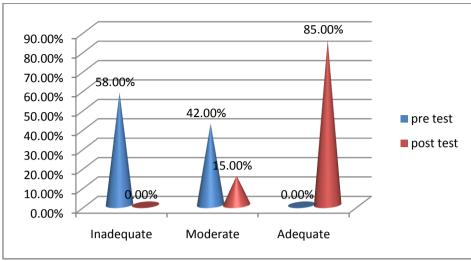
				(H-00)	
Domain					
	Pre test		Post tes	st	Paired 't' test
Levels of knowledge	Frequency	Percentage (%)	Frequency	Percentage (%)	
Inadequate (below 50.0%)	35	58%	-	-	
Moderately adequate (50-75%)	25	42%	9	15%	25.36**
Adequate (above 75%)	-	-	51	85%	
Total	60	100.0	60	100.0	-

 $t=(58)=\overline{3.39,p<0.001}$

**p<0.001-highly significant

Table 9:- Effectiveness of structure teaching programme.

The above table depicts that 35 (58%) of diabetes client had inadequate knowledge on diabetes mellitus, 25 (42%) of had moderately adequate knowledge and none of diabetic client have adequate knowledge on diabetes mellitus. The above table post overall knowledge reveals that 51 (85%) of diabetic client had adequate knowledge on diabetes mellitus, 9(15%) of moderately adequate knowledge and none of diabetic client have inadequate knowledge on diabetes mellitus.



Graph 6:- Effectiveness of structure teaching programme.

Effectiveness of pre and post-test knowledge scores of the diabetic client regarding diabetes mellitus.

Area wise	Max	Pretest			Post test			Difference Paire	
distribution	scor e	Mean	SD	Mean score %	Mean	SD	Mean score%	mean score%	't' test
Introduction	6	0.61	0.46	10.16	4.97	0.74	82.83	72.67	11.60**
Туре	3	1.28	0.38	42.66	2.61	0.70	87	44.34	6.86**
Causes	5	1.46	0.70	29.2	4.08	1.10	81.6	52.4	11.82**
Clinical feature	3	1.45	0.90	48.33	2.65	0.38	88.33	40	14.03**
Diagnostic evaluation	5	2.31	0.88	46.2	3.3	1.03	66	19.8	13.84**
Management	8	3.03	0.93	37.87	6.85	1.36	85.62	47.75	14.04**
complication	5	1.28	0.38	25.6	3.81	0.83	76.2	50.6	17.15**
Total knowledge	35	11.42	5.05	29.45	25.27	5.74	80.77	51.32	10.82**

t=(59)=3.39, p<0.001

**p<0.001-highly significant

Table- 10-:-Area wise comparison of mean, SD, and mean percentage of pre and post-test knowledge scores of diabetic client regarding diabetes mellitus.

Above table clearly shows that there was significant gain in knowledge score in all the content area. Above table reveals that in post-test the highest mean score 6.85 ± 1.36 , 85.62 % of maximum score was obtained for the area of management of diabetes mellitus. Highest difference in mean percentage 81.67% .The lowest mean score 2.61 ± 0.70 which is 87 % was obtained from the area types having the difference in mean percentage 44.34%. However, the lowest difference in mean percentage 19% was for the area of diagnostic evaluation.

Association between knowledge score with selected demographic variables of diabetes client.

There was no significant association found between knowledge scores with selected demographic variables of diabetes client. It evidenced that the knowledge on diabetes mellitus among diabetes client is not associated with demographic variables.

IV. Conclusion

The present study emphasizes on enhancement regarding knowledge and developing positive attitude towards diabetes mellitus. In order to achieve this, the nurse as an educator should focus on diabetes mellitus and strengthens subjects in the nursing curriculum. The students, nurses and all health personnel need to given proper knowledge on diabetes mellitus; the training should be repeated until they gain adequate knowledge. Nursing curriculum need to be updated regarding diabetes mellitus related topics should be integrated at different levels to impart adequate knowledge to the diabetic client. Nursing instructors need to lay emphasis on prevention of diabetes mellitus, especially health education on correct practice.

References

- [1]. American Diabetes Association. (2001). Standards of medical care for patients with diabetes mellitus. Diabetes Care 2001. 24 (1S), \$33_\$55
- [2]. BT Basavanthappa. Nursing Research: Review of Literature. New Delhi: Jaypee Brothers; 2007, P.92-
- [3]. Jack L. Diabetes self-management education research: An international review of intervention methods, theories, community partnerships and outcomes. Disease Management & Health Outcomes, 2003;11(7), 415-428.

- [4]. Amstrong DG, Sangaloang MB, Juley. Evaluation of awareness of diabetes mellitus and Associated factors; Jammed Assoc 2005 March ,April 95(2): 103-05.
- [5]. Krinsley JS. Understanding glycemic control in the critically ill: 2011 update. _ 2011 Apr;39(2):47
- [6]. Dr. Kanungo, The Times of India, Rising cases of diabetes and its detection, November 5, 2011.
- [7]. Knowler Wc. Reduction in the incidence of type 2 diabetes with life style intervention of Metformin, New England journal of Medicine, 2002, 346:393-403.
- [8]. Jorgen V Nielsen, Kaposztas Z, Gyurus E, Kahan BD. New-onset diabetes after renal transplantation: 2008 Jun; 43(5):1375-94.
- [9]. Diabetes control and complication trial Research Group .the effect of long term complication in insulin dependent diabetes mellitus. N Engi J Med 1993: 329 (14): 977-86.
- [10]. Kaur K, singh MM, kumar Walia I. knowledge and self care practices of diabetes in a resettlement coloney of chandigarh, Indian medical Science 1998; August 52 (8): 341-7.
- [11]. Kumud Kale, Lehnert T, Konnopka A, Riedel-Heller S, König HH. Diabetes mellitus and comorbid depression: economic findings from a systematic literaturereview. 2005 Nov;38(8):369-75.
- [12]. Linda S Geiss, Liping Pan, Betsy Cadwell, Edward W Gregg, Stephanie M, Benjamin Michael M Engelgau. Changes in Incidence of Diabetes in U.S. Adults 1997–2003. American Journal of Preventive Medicine. 2006 May;30(5):371-77.
- [13]. Lakerveld J, Bot SD, Chinapaw MJ, van Tulder MW, van Oppen P, Dekker JM. Primary prevention of diabetes mellitus type 2 and cardiovascular diseases using a cognitive behavior program aimed at lifestyle changes in people at risk: Design of a randomized controlled trial. BMC Endocrine Disorders, 2008 June 24; 8:6
- [14]. Madden SG, Loeb SJ, Smith CA. An integrative literature review of lifestyle interventions for the prevention of type II diabetes mellitus. Journal of Clinical Nursing. 2008 September; 17(17):2243-256.
- [15]. Makol N. Diabetes an emerging health problem in India. Health Action 2008 Sep 4-6.
- [16]. Melba Sheila desouza, subrahmanya nair. Health promoting behaviours and quality of life among adults with Diabetes mellitus (Improved after nurse directed interventions). Nightingale Nursing times. 2008 March;3(12):17.
- [17]. Narrayank K. complication of type 2 diabetes. Diabetes Care. (1993)24 (3), 561-587.
- [18]. Ostermann-Myrau R. Diabetes mellitus: an epidemic rise?. Versicheungsmedizin. 2008 January 1;60(2):63-5.
- [19]. Puepet FH, Ohwovoriole AE. Prevalence of risk factors for diabetes mellitus in a non-diabetic population in Jos, Nigeria. Nigerian Journal of Medicine. 2008 January-Mar;17(1):71-4.
- [20]. Sunder Rao. Introduction to Biostatistics and Research Methods: Basis of statistical inference. New Delhi: Prentice-Hall of India; 2006, P.66-9.
- [21]. Qi L, Hu FB, Hu G. Genes, environment, and interactions in prevention of type 2 diabetes: a focus on physical activity and lifestyle changes. Current Molecular Medicine. 2008 September;8(6):519-32.
- [22]. Ray JG, Mohllajee AP, van Dam RM, Michels KB. Breast size and risk of type 2 diabetes mellitus. Canadian Medical Association Journal. 2008 January 29; 178(3):313-15.
- [23]. Safford MM. Knowledge on home care and self care of diabetic client. Journal of American Board of Family Practice 2005;18:262-70.
- [24]. Sayeed MA, Mahtab H, Khanam PA, Latif ZA, Banu A, Khan AK. Prevalence of diabetes and impaired fasting glucose in urban population of Bangladesh.Bangladesh Medical Research Council Bulletin. 2007 April;33(1):1-12.
- [25]. Sheeba J ,Snehalatha C.Self administration of insulin in diabetes .Nightingales Nursing Times 2011 Mar;6(12):33-5,37-8,53.
- [26]. Strojek K, Latif ZA, Banu A, Khan AK. Self care management of type 2 diabetes client, (2000), April;33(1):1-12.
- [27]. Thomas D T Haas, Svacina J, Pav R Hovorka, Sucharda P J. Risk calculation of type 2 diabetes. Computer Methods and Programs in Biomedicine.2005 January; 41(3-4):297-03.
- [28]. Um HD, Lee DC, Lee SY, Kim YS. A prospective cohort study of exercise and the incidence of type 2 diabetes in impaired fasting glucose group. Journal of Preventive Medicine and Public Health. 2008 January;41(1):45-50.
- [29]. Valk GD ,Singh PN, Lee JW, Haddad EH, Brinegar CH. Meats, processed meats, obesity, weight gain and occurrence of diabetes among adults: findings from Adventist Health Studies. Annals Nutrition and Metabolism. 2001; 52(2):96-04.
- [30]. Wang J, Luben R, Khaw KT, Bingham S, Wareham NJ, Forouhi NG. Dietary energy density predicts the risk of clinically incident type 2 diabetes: The EPIC-Norfolk study. Diabetes Care. 2008 August 8.

Itishree Biswal, Asokan R, "Effectiveness of Structure Teaching Programme for Diabetic Client on Diabetes Mellitus at Diabetic Clinics" IOSR Journal of Nursing and Health Science (IOSR-JNHS), vol. 7, no.1, 2018, pp. 55-61.