Kinetics and mechanism of Ir (III) catalysed oxidation of D-Mannose by acidic solutions of potassium per manganate

Joydeb Mahata, Sanjeev Kumar Sinha*

Department of Chemistry, Jharkhand Rai University, Ranchi, Jharkhand, India

Abstract: The oxidation of D- Mannose with permanganate ion (MnO_4^-) as oxidant was observed in acidic medium by visible spectrophotometric method in the temperature range (300 - 320) K. The reaction exihibit pseudo first oder kinetics with respect to change in concentration of D- Mannose, $MNO4^-$ and H^+ followed by the change in absorbance of oxidant at 546 nm. Negligible effect of ionic strength (μ) on the rate of oxidation has also be noted which supports the presence of at least one neutral species in the rate determining step. The various activistion parameters have been calculated. A suitable mechanism consistent with experimental finding has been proposed.

Key Words: D-Mannose, Permanganate ion, first order, Iridium chloride and potassium nitrate

Date of Submission: 01-11-2018

Date of acceptance: 15-11-2018

I. Introduction:

Sugars are a biologically important substance whose microbiological and physiological activities depend largely on their redox behavior [3-5]. The literature investigates many information about the oxidation of sugars by varing of oxidant[3-7] in both acidic and alkaline medium. Such as N-bromosuccinamide and potassium iodate in acidic and alkaline medium using transition metal ions, such as Os(VIII) [7], Pd (II) [8,9], Ru (VIII) [12], ruthenate ion [15], Mn(VII) [12-17], Hg (II) [19] and Ir (III) [12-16]. They are an important sources of energy required for the various metabolic activities of the living organisms; the energy being released as a result of their oxidation . The oxidation of different sugars have been carried out by using transition metal ions. In this case to different reaction conditions such as the effect of pH, ionic strength is very negligible. Potassium permanganate (KmnO4) is major versatile which has been used to oxidize variety of compounds like sugars [16-21], nicotine [13], acetanilide, malachite green [22] etc. In this paper considering the biological importance of carbohydrates and rare information on Ir (III) as catalyst, this research has been investigated. In this research effort have been made to investigate the kinetics of oxidation of D- Mannose by potassium permanganate and effect of Ir(III) upon the reaction rate in sulphuric acid medium leading to the development of reaction mechanism [2-5].

II. Meterials And Methods:

The chemical reagents used in this study were obtained from SigmaAldrich, Spectrochem, Merk, Alfa aesar. They were of analytical grade and used without further purification. Stock solution of D- mannose, potassium permanganate in DM water. The reaction was studied on thermostat($\pm 1^{0}$ C). The rate of reaction was followed by recording the optical density of KMnO₄ as a function of time on visible spectrophotometry. The rate constantswere calculated from the slop of log(concentration) vs time plots. The ionic strength was maintained throughout the experiment at 0.4 mole-dm⁻³ by adding KNO₃ solution.

III. Kinetic Measurements:

The oxidation of D-mannose by potassium permanganate was carried out in acidic medium. The rate of reaction was measured using S 104 D (Cambridge UK) No. 1260. The rate of reaction was followed by measuring the decrease in absorbance at 546 nm to conclude the effect of D-mannose, potassium permanganate, hydrogen sulphate, potassium nitrate concentration and temperature on the rate of oxidation. The reaction

between oxidant and mannose is completed when colour of the solution turned from purple to brown. The kinetic studies were carried out under pseuo-first-order condition with the concentration of the substrate i.e. D-mannose, in large excess compared to that of potassium permanganate.

IV. Product Analysis:

From spot test Chromotropic acid (1,8-dihydronaphthalene-3,6-disulfonic acid) was added to various reaction mixtures of sugar and oxidant then a violet pink colour is formed which conformed the formation of formic acid in the reactions [14].

V. Stoichiometry Of The Reaction:

An excess amount of permanganate solution as added to the sugar solution and allowed to react for several hours at room temperature. Estimation of residual [MnO4] showed that 1 mol of sugars i. e. mannose consumed 2 moles of [MnO4] [1-5].

VI. Result And Discussion:

The reactions were studied spectrophotometrically at 546 nm using aquamate spectrophotometer with a thermo-spacer cell compartment. The rate data of reaction was obtained in the form of pseudo first order rate constant(Kobs) under varying kinetics conditions[fig 1 & table 1]. The order of reaction with respect to D-mannose[table1 & table 2], oxidation and H⁺ has been found identical. The effect of ionic strength product by KNO3 does not alter the rate constant. This independence of rate of ionic strength leads to the conclusion that at least one of the reacting species is a neutral molecule. The plot of logKvs $\sqrt{\mu}$ as a straight line showed[fig 2] that rate of reaction was independent on ionic strength of the medium.

The oxidation reaction of D-mannose with potassium permanganate has been studied at various initial concentrations (1, 2, 3, 4 and 5) $\times 10^{-4}$ mol dm⁻³ which kept the substrate as well as sulphuric acid concentration temperature constant at 2×10^{-4} mole/dm³ of D-mannose, 1×10^{-1} mole/dm³ at 313K respectively. That is supported by earlier work[6-10]. The pseudo first order rate constant is independent of the initial concentration of permanganate ion , indicating that reaction is first order with respect to oxidant. The oxidation of D-mannose was studied at various initial concentrations of D-mannose(2×10^{-4} mole/dm³) by keeping [oxidant], [H+], [salt] and temperature constant. The values of pseudo first order rate constant was increased as the [substrate] increased [fig 1 & 3]. It was obserbed that the plot of 1/K vs 1/[con] has been found to be linear with positive intercept on Y axis and evidence of a complex formation between reducing sugars and permanganate ion (C₆H₁₂O₆.....MnO₄) [21-27][fig 2]. The following probable reaction may observed in the oxidation of D-mannose in acidic medium by permanganate ion.

The reaction has been investigated on different hydrogen ion concentration varied by the addition of sulphuric acid at constant ionic strength(μ), oxidant and substrate concentration. The values of K_{obs} against [H⁺] are linear passing through the origin indicating that the order with respect to H⁺ ion is unity[fig 3]. The rate increases with increase in [H⁺] indicating that only one proton is involved in the reaction.

The rate of oxidation of sugar increases with increase in temperature and yielded the values of activation parameters(table-1). The value of activation parameters reflects that at least one of the reacting species in rate determining step involve a neutral molecule[fig 1]. The Arrehenius parameters were calculated as follows. The enthalpy of activation(ΔH^*)was calculated from the activation energy using the equationat temperature of 313K

The entropy of activation (ΔS^*) in each reaction was evaluated in table 1

In presence of different concentratons $(1.0 \times 10^{-4} - 5.0 \times 10^{-4} \text{ mol dm}^{-3})$ of catalyst the reaction was enhanced by using 2.0×10^{-5} mol dm⁻³ KMnO₄, 2.0×10^{-4} mol dm⁻³ D-mannose, 2.0×10^{-2} mol dm⁻³ H₂SO₄, 0.4 mol dm⁻³ KNO₃. But pseudo first order rate constants were independent of its changing concentrations (table-1, fig-1)

Reaction mechanism:

On the basis of the results the following mechanism is proposed for the above reaction.

 $-d[MnO_4]/dt = K[R-CHO][MnO_4]$

Where R-CHO represents the concentrations of D-mannose and MnO4 is of oxidant.

From equation (i) and equation (ii) concentration of complex comes out to be

 $[Complex] = K_1[R-CHO] [O] / k_2 + k_3$(iii)

At steady state rate of disappearance of MnO4 may be:

 $d[MnO_4]/dt = K_3[Complex]$ -d[MnO_4]/dt = K_1k_3[R-CHO] [O] /k_2 + k_3(v)

Or,

Total [MnO4] can be considered as

 $[MnO_4] = [O] + [Complex] \dots (vi)$

Now putting the value of complex

 $[MnO_4]_T = [O] + k_3[R-CHO] [O] / k_2 + k_3$ (vii)

From equation (vii) we can write

$$[MnO_4] = \frac{(k_1 + k_3)[MnO4]_{T}....(viii)}{(k_2 + k_3) + k_3[R-CHO]}$$

The final rate can be derived from equation (v) to (viii)

In the present study $(k_2+k_3) > k_1[R-CHO]$

So, the rate equation reduced to

 $d[MnO_4]/dt = \frac{k_1k_3[R-CHO] [MnO_4]_T}{k_2+k_3}$ (xi)

 $d[MnO_4]/dt = K[R-CHO][MnO_4-]_T$ (xii)

Where $k = k_1 k_3 / k_2 + k_3$

The above equation indicates first order kinetics with respect to sugar and permanganate ion concentration.

VII. Conclusion:

When we used Ir(III) chloride as a homogeneous catalyst then the entropy of oxidation of D- mannose was show as -161.90 J/mol/K.. The negative value of entropy of activation observed the interaction between the species, leading to the formation of an activation complex [24].

Acknowledgements:

The authors are thankful to Dr.Sabita Sengar Vice chancellor J.R.U for providing necessary research facilities and also for her kind permission to publish the paper.

References:

- Singh AK, Singh A, Gupta R, Saxena M, Singh B. "Kinetics and mechanism of Ru(III) and Hg(II) Co-Catalysed oxidation of D-mannose and D-maltose by acidic solution of N-bromoacetamide". Trans. Met. Chem. 17: 1992, 413-416.
- [2]. Singh AK, Srivastava J, Rahmani S. "Mechanistic studies of oxidation of D-Arabinose and D-mannose by Acidic solution of N Bromoacetamide in presence of chloro-complex of Ru (III) as Homogeneous catalyst" J. molec. Catal. A: Chemical. 271: 2007, 151-160.
- [3]. Tripathi R, Upadhyay SK. "Kinetics of oxidation of reducing sugars by catalytic amount of Osmium (VIII) in the presence of periodate". Int. J. Chem. Kinet. 36: 2004, 441-448.
- [4]. R. Naz. R. Azmat. R. Qamar and N. I. Siddiqi. Hg (II) catalysed oxidation of D-arabinose and Dmannose by Acidic solution of potassium permanganate: Kinetics and mechanism. Pak. J. chem. 4 (3): 2014, 116-123.
- [5]. Dash. S. and Patel. S. Mishra, Oxidation by permanganate: Synthetic and mechanistic aspects Tetrahedran, 65, 2009, 707-739.

- [6]. S. Karski and I. witonska, J. mol. Catal. Bismuth as an additive modifying the selective of palladium catalysts, 191, 2003, 87.
- [7]. J. Rychly, S. Matija, M. R Lyda and K. Jama, polymer degrade. Stab Kinetics analysis of thermal oxidation of cellulose, 78, 2002, 357.
- [8]. 14 Ashok K. S, S. Shalini, S. Jaya, and S. Reena. 2007. Kinetic and mechanism of the Ir (III) catalysed oxidation of Xylose and Maltose by potassium Iodate in Aquous alkaline medium, carbohydrate Research. 348: 2007, 1078-1090.
- [9]. Odebunmi EO, owalude SO "Kinetics and thermodynamic studies of glucose oxidase catalyzed oxidation reaction of glucose". J Appl. Sci. Environ. Manage. 11(4): 2007, 95-100.
- [10]. Odebunmi EO, Oyetunji OA, Marufu H. "The kinetics and mechanism of oxidation of mannose and dmannitol by KMnO4 and hexachloroiridate (IV)", Niger. J. Sci. (33): 1991, 145-154.
- [11]. Ogunlaja AS, Odebunmi EO, Owalude SO. "Kinetics and mechanism of Mn (II) catalyzed oxidation of D-Arabinose and Dxylose by chromium (vi) ions in perchloric acid medium". The pacific J. Sci. Technol. 10(1): 2009, 451-461.
- [12]. Okeola FO, Odebunmi EO, Olagoke OA. "Comparative Study of Kinetics of CatalysedOxidation of Glucose and Galactose by Hexacyanoferrate (III) ions and Copper Sulphate in Alkaline Medium, Advances in Environmental Biology, 4(3): 2010, 451-455.
- [13]. Okoro HK, Odebunmi EO. "Kinetics and mechanism of oxidation of sugar and sugar alcohols by KMnO4", Int. J. Physical Sci. 4(9): 2009, 471-476.
- [14]. Okoro, Odebunmi, Kinetic and mechanism of oxidation of sugar and sugar alcohols by vanadium peroxide" scientic Research and Essays 5(17): 2010, 2588-2594'
- [15]. Olavi P, Virtanen I, Sinika K. "Oxidation of D. fructose with Vanadium : A kinetic Approach Carbohydrate Research. 138: 1985, 215-223.
- [16]. Gupta ML, Bhathacharya N. "The oxidation of D-glucose, Dgalactose, D- xylose, L. arabinose and lactose with Bromine", Indian J. Chem. 1983, pp354 – 361.
- [17]. Pigman W, Horton D. 'Stereochemistry of the Monosacharides' in The carbohydrates; Chemistry and Biochemistry, 2nd edition, Academic press, New York. (1):1972, 1-67
- [18]. Puri BI, Sharma LR, Pathania MS. Principle of Physical Chemistry 41st edition. Vishal publishing coIndia. 2007, pp 925-986.
- [19]. Rafia A, Samreen A, Sitwat Q, Faryal VM, Fahim U. "Aerobic oxidation of D-glucose by methylene Green in alkaline aqueous solution by visible spectrophotometry". J. Appl. Sci. 6(13): 2006, 2784-2788.
- [20]. Rahmani J, Singh AK, Chaurasia N, Srivastava, Singh AK,. "Ruthenate ion catalysed oxidation of D-Galactose and D-Xylose by alkaline solution of sodium metaperoidate: A Kinetic Study" J. chem. Res, 2005, 304-310.
- [21]. Sen-Gupta KK, Gupta S, Mandal SK. Kinetics and mechanism of oxidation of D-glucopyranose-6phosphase and D-ribofuranose- 5-phosphate by chromium in perchloric acid media, Carbohydrate Research. 139: 1985, 185-190.
- [22]. Shamle NJ, Lohdip YN, Edah AO. "Kinetics of the reduction of iron(III) complex,enH2[(FEHEDTA)20]6H2O by thiosulphate ions in acid medium" J. Chem. Soc. Nigeria 35 (2): 2010, 17-19.
- [23]. Shankar H, Bihari S. "Mechanisim of oxidation of reducing sugars by Osmium tetraoxide in alkaline medium by the stopped flow technique". Carbohydrate research. 211, 1991, 235-243
- [24]. Singh AK, Chopra D, Rahmani S, singh B. "Kinetics and mechanism of Pb (II) catalysed oxidation of D-Arabinose, D-Xylose and D-Galactose by N-Bromosuccinimide in acidic solution". Carbohydrates research .314: 1998, 151-160.
- [25]. Odebunmi EO, Obike AI, Owalude SO. "Kinetics and Mechanism of oxidation of D-xylose and Larabinose by Chromium (VI) ions in perchloric acid medium.2009, pp 122-134.
- [26]. Odebunmi EO, Ogunlaja AS, Owalude SO. "Kinetic of oxidation of D-arabinose and D-xylose by vanadium (V) in the presence of manganese II as homogenous catalyst", Orbital Electr. J. Chem. 2,2, 2010, 127-139.

Figure and Table captions:

Fig 1. The linear plot of logk vs $1/T(K^{-1})$ for D-Mannose.

Fig 2. The linear plot of 1/K vs 1/[conc.] for D-Mannose.

Fig 3. The linear plot of effect of concentration of H_2SO_4 on rate of oxidation of D-Mannose.

Table 1. values of activation parameters.

Table 2 Variation of rate constant (KS⁻¹) with KMnO4, D-Mannose and H2SO4 concentration.

Table 1

VALUES OF ACTIVATION PARAMETERS

Temp. 313 K, $[KNO_3] = 0.4 \text{ mol dm}^{-3}$, $[H+] = 0.2 \text{ mol dm}^{-3}$.

Substrate = 2.0×10^{-4} mol dm⁻³

Substrate	√μ	Ea	ΔH^*	ΔS^*	ΔG≠
	(mol dm^{-3})	(KJ/mol)	(KJ/mol)	(J/mol)	(KJ/mol)
D-Mannose	0.4	6.73	5.94	-161.90	56.61

	Tab	le 2		
L.		-		

Variation of rate constant (KS⁻¹) with KMnO₄, D-Mannose and H₂SO₄ concentration

10 ⁻⁵ [KmnO ₄]	10 ⁻⁴ [D-Mannose]	10 ⁻² [H2SO4]	10 ⁻⁴ K (S ⁻¹)
(mol/ dm ³)	(mol/ dm ³)	(mol/ dm ³)	
1	4	2	0.94
2	3	2	0.95
3	4	2	1.60
4	1	2	1.45
5	2	3	1.55
2	3	1	1.61
2	4	2	1.73
2	5	3	1.84
4	4	4	1.96
6	4	5	1.98
2	5	2	1.01
2	5	3	1.01
2	3	2	1.02
2	3	2	0.93

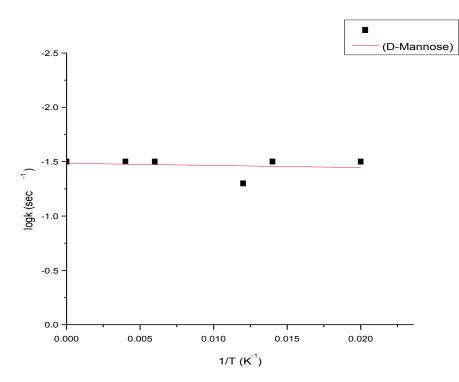


Fig 1

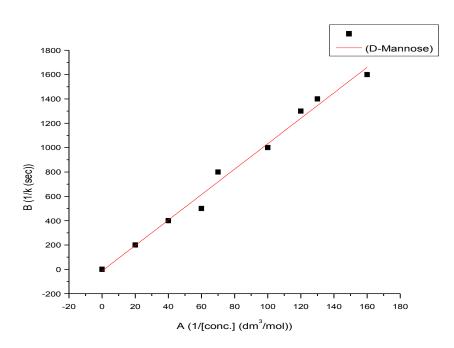


Fig 2

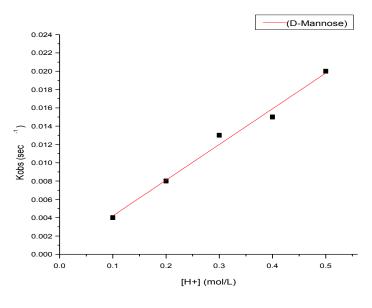


Fig 3