# Developing A Tactical Approach For The Dynamic Parameter Assessment Of Appropriate Models For Complex Catalytic Reactions.

Kumar Kaushik Azad And Brij Bihari Sharma\*

P.G. Department Of Chemistry Magadh University, Bodh Gaya 824234, Bihar, India

### Abstract

This brief elucidation introduces numerical and computational tools designed for the estimation of parameters and the dissection of models within intricate dynamic systems. Kinetic modeling, focused on the examination of chemical reaction rates, offers insights into understanding the factors influencing reaction dynamics under varying conditions. The research endeavors to unravel the complexities of data through analytical techniques, providing a comprehensive measurement and comprehension of these changes. An exploration of the historical evolution of kinetic velocity laws, along with the introduction of novel tools, concepts, and topics of interest to chemists, materials scientists, and veterinarians, is undertaken. The reduction of a biochemical approach to its fundamental chemical reactions aligns with the principles of chemical kinetics.

Examining major interactions, particular attention is given to the effective collaboration between Michaelis-Menten and Hill equations, widely employed in molecular attachment and characterized by cooperative behavior within a shared region. However, evidence suggests a more general pattern in the response, showcasing a positive correlation at lower substrate concentrations but transitioning to a negative association as concentrations increase. The analysis extends to the mathematical foundations of reaction kinetics in chemistry (classical) and mechanics in physics (classical). Demonstrating that the unity model can be constructed through classical mechanics methods, the ensuing phenomenology is derived by applying the classical mechanics law of minimum. **Keywords:** catalytic complex reactions; pyrolysis; thermograms; kinetic parametric estimation.

Date of Submission: 12-02-2024

Date of Acceptance: 22-02-2024

## I. Introduction

Chemical kinetics, or reaction kinetics, investigates the rates and mechanisms of chemical reactions, exploring factors such as temperature, reactant concentration, pressure, and catalysts that influence reaction rates. (1, 2) This field is crucial for comprehending chemical system behavior and optimizing reactions, with applications spanning pharmaceuticals, petrochemicals, materials science, and environmental engineering. (3-6) The rate of pyrolytic reactions is contingent on multiple stages, with the significance of each stage evolving throughout the process, influenced by various factors.

The chemical kinetic constant, denoted as k, serves as a proportionality constant linking reaction rate to reactant concentrations. It furnishes insights into reaction speed and is impacted by temperature, reactant concentration, pressure, and catalyst presence. (2, 7-16) Experimental determination of k involves measuring reaction rates at different reactant concentrations, while theoretical calculation can be performed using the Arrhenius equation or other models. Accurate knowledge of k is crucial for understanding and optimizing chemical reactions.

Kinetic parametric estimation for complex catalytic reactions poses challenges, necessitating specific strategies.(*17-26*) Gathering experimental data through techniques like spectroscopy and chromatography is a foundational step. Establishing a reaction mechanism aligning with experimental data is essential. Software tools, such as Aspen Plus and MATLAB, aid in estimating kinetic parameters through mathematical models. Model validation, comparing predicted and experimental data, is a critical checkpoint. If discrepancies arise, refining the model, adjusting kinetic parameters, or conducting additional experiments becomes imperative. This meticulous process ensures the development of accurate and predictive models for catalytic reactions, contributing to diverse realms of chemistry and engineering.

## II. Result and discussion

Freeman-Carroll method was primarily employed to evaluate the order of reaction and the activation energy from the data tabulated in table-2 for the third stage of decomposition of the Mercury complex.

 $log \frac{(\alpha)}{T^2}$ 

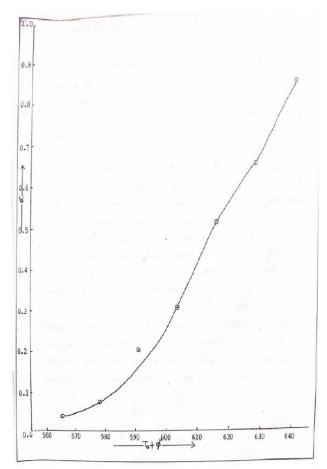
In coats and Redfern method log  $f(\Box)/T2$  was calculated for b=0, 1,2 (table-1) and a plot of **T**<sup>2</sup> versus 1/T was obtained for different order of reaction. The most linear plot was found for b=2 having slope 13.548. The activation energy was found to be 61.9982 kCal/mole. Others parameters were calculated accordingly.

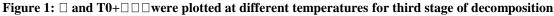
<u>S.No</u> . 1	Temp. (Kel	vin)	α	$To+\varphi\textbf{'}$	
	1.1761	– <u>6.</u> 9150	– <u>6.</u> 9080	- 6.8990	
2	1.7452	-6.6483	-6.6353	-6.6183	
3	1.71752	-6.2323	-6.1853	-6.1363	
4	1.6863	-6.0711	-5.9971	-5.9181	
5	1.6583	-5.8586	-5.7156	-5.5556	
6	1.6313	-5.7629	-5.5569	-5.3119	
7	1.6051	-5.6640	-5.3270	-4.8700	

In the Karkhanawala-dharwadker method,  $\Box$  and T0+ $\Box\Box$  were plotted at different temperatures for third stage of decomposition (fig-1). The activation energy at the point of inflexion was found to be 59.4612 kcal/mol.

The values given in Table-1 were used to calculate B0, B1, B2 for different activate in energies at all

temperatures. The values of Bi and B obtained were used to calculate, which ultimately resulted min for all the three presumed order of reaction. A comparison of the  $\Box$  values evidently indicated the least value 0.0551 for b=2 corresponding to activation energy 54 kcal/mol.





A linear plot between  $\Delta \log dw / dt / \Delta \log_{Wr} dT^{-1} \times 10^3 / \Delta \log_{Wr}$  wr were plotted from the values employed in Table-8 for Freeman Carroll calculation for the third stage of decomposition of the cadmium complex. The order of reaction was observed to be 2.0 from Freeman Carroll graph.

$$\log \frac{f(x)}{T^2}$$

A plot of log  $1^{2}$  versus 1/T was drawn for b=0, 1,2 in the coats Redfern method. The most linear plot was found for second order reaction having slope 9.0495. The energy of activation was found to be 41.4114 kCal/mole and other parameters were calculated accordingly.

In the method of Karkhanawala Dharwadker,  $\Box$  and  $\Box$ ' were plotted at different temperature between third stage of decomposition (fig-2). The activation energy was found to be 47.5943 kcal/mol.

In Zsako method,  $B_0$ ,  $B_1$  and  $B_2$  were calculated using values given in the Table at different activation energies, A comparison of the  $\Box$  values incorporated in Table-2 show the least value of  $\Box$  =0.0556 corresponding with that of b=2 and activation energy 42kCal/mole.

Temp. Degree celsius	b=0 <u>E_kCal</u> / mole			b=1 E kCal/mole			b=2 E kCal/mole		
	20	22	24	28	30	32	40	42	44
240	10.024	10 954	11.878	13.731	14.639	15.545	19.160	20.053	20.944
250	10.143	11.061	11.967	13.803	14.699	15.587	19.155	20.032	20.909
260	10.273	11.172	12.066	13.912	14.786	15.661	19.213	20.071	20.932
270	10.353	11.235	12.110	14.004	14.865	15.727	19.305	20.149	20.997
280	10.313	11.182	12.045	13.989	14.833	15.682	19.319	20.150	20.981
290	10.220	11.072	11.922	13.912	14.747	15.574	19.269	20.088	20.905
300	10.097	10.941	11.778	13.794	14.616	15.430	19.176	19.983	20.781
Total	71.423	77.617	83.766	97.145	103.185	109.206	134.597	140.526	146.449
	10.2032	11.0881	11.9665	13.8778	14.7407	15.6008	19.2281	20.075	20.9212
δ	0.1111	0.1054	0.1081	0.0959	0.0873	0.0918	0.0638	0.0556	0.0652

 $\begin{array}{c} \textbf{Table -2} \\ \textbf{B}_0, \textbf{B}_1 \text{ and } \textbf{B}_2 \text{ calculation using Zsako method.} \end{array}$ 

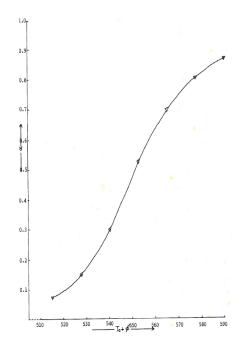


Figure 2: 
and 
' plot at different temperature between third stage of decomposition using the method of Karkhanawala Dharwadker.

### III. Conclusion

The process of kinetic parametric estimation in catalytic complex reactions encompasses the determination of crucial kinetic parameters governing the reaction rate. These parameters, including rate constants, activation energy, and equilibrium constants, dictate the intricacies of the catalytic process. Initiating this estimation involves the selection of a fitting kinetic model, the complexity of which hinges on the reaction's steps and the involved species. Subsequently, experimental data is systematically gathered under diverse conditions, manipulating substrate and catalyst concentrations along with temperature variations. This collected data serves as the basis for calculating the reaction rate.

The subsequent step entails utilizing the experimental data and the chosen kinetic model to derive the rate equation. This computation involves incorporating rate constants and other kinetic parameters into the model to ascertain the reaction rate. Following this, the estimation of kinetic parameters becomes paramount, employing methods such as least-squares regression or maximum likelihood estimation. Validation of the derived model is then imperative, involving a meticulous comparison of predicted reaction rates with independent experimental data not utilized in the parameter estimation process. This validation step ensures the accuracy and reliability of the model for further analysis.

Should discrepancies arise between the estimated model and experimental data, refinement is the next logical step. Adjustments to kinetic parameters or alterations to the model's structure may be necessary to enhance the model's fidelity. Once the model is validated and refined, it becomes a potent tool for predicting reaction rates under diverse conditions. This predictive capability holds practical significance for optimizing reaction conditions or designing novel catalysts. In summary, the kinetic parameter estimation of catalytic complexes encompasses the selection of a suitable kinetic model, parameter estimation, model validation, refinement, and subsequent utilization for predicting reaction rates in various scenarios.

#### References

- [1]. R. I. Masel, Chemical Kinetics And Catalysis. (2001), Vol. 10.
- [2]. S. Matera, W. F. Schneider, A. Heyden, A. Savara, Progress In Accurate Chemical Kinetic Modeling, Simulations, And Parameter Estimation For Heterogeneous Catalysis. Acs Catalysis 9, 6624-6647 (2019).
- [3]. L. Da Rocha Novaes, N. S. De Resende, V. M. M. Salim, A. R. Secchi, Modeling, Simulation And Kinetic Parameter Estimation For Diesel Hydrotreating. Fuel 209, 184-193 (2017).
- [4]. S.-H. Hsu Et Al., Bayesian Framework For Building Kinetic Models Of Catalytic Systems. Industrial & Engineering Chemistry Research 48, 4768-4790 (2009).
- [5]. J.-W. Snoeck, G. Froment, M. Fowles, Kinetic Study Of The Carbon Filament Formation By Methane Cracking On A Nickel Catalyst. Journal Of Catalysis 169, 250-262 (1997).
- [6]. G. F. Froment, Model Discrimination And Parameter Estimation In Heterogeneous Catalysis. Aiche Journal 21, 1041-1057 (1975).
- [7]. A. H. Motagamwala, J. A. Dumesic, Microkinetic Modeling: A Tool For Rational Catalyst Design. Chemical Reviews 121, 1049-1076 (2020).
- [8]. C. Perego, S. Peratello, Experimental Methods In Catalytic Kinetics. Catalysis Today 52, 133-145 (1999).
- M. Schwaab, E. C. Biscaia Jr, J. L. Monteiro, J. C. Pinto, Nonlinear Parameter Estimation Through Particle Swarm Optimization. Chemical Engineering Science 63, 1542-1552 (2008).
- [10]. J. A. Dumesic Et Al., A Kinetic Modeling Approach To The Design Of Catalysts: Formulation Of A Catalyst Design Advisory Program. Ind. Eng. Chem. Res. 26, 1399 (1987).
- [11]. S. Rangarajan, C. T. Maravelias, M. Mavrikakis, Sequential-Optimization-Based Framework For Robust Modeling And Design Of Heterogeneous Catalytic Systems. J. Phys. Chem. C 121, 25847 (2017).
- [12]. M. Stamatakis, D. G. Vlachos, Unraveling The Complexity Of Catalytic Reactions Via Kinetic Monte Carlo Simulation: Current Status And Frontiers. Acs Catal. 2, 2648 (2012).
- [13]. K. Reuter, M. Scheffler, First-Principles Kinetic Monte Carlo Simulations For Heterogeneous Catalysis: Application To The Co Oxidation At Ruo2(110). Phys. Rev. B: Condens. Matter Mater. Phys. 73, 045433 (2006).
- [14]. M. Stamatakis, Kinetic Modelling Of Heterogeneous Catalytic Systems. J. Phys.: Condens. Matter 27, 013001 (2015).
- [15]. J. Bray, W. Schneider, First-Principles Thermodynamic Models In Heterogeneous Catalysis. Computational Catalysis 14, 59 (2013).
   [16]. H. Prats, F. Illas, R. Sayós, General Concepts, Assumptions, Drawbacks, And Misuses In Kinetic Monte Carlo And Microkinetic
- Modeling Simulations Applied To Computational Heterogeneous Catalysis. Int. J. Quantum Chem. 118, E25518 (2018).
- [17]. K. Reuter, O. Deutschmann, Modeling And Simulation Of Heterogeneous Catalytic Reactions. (2009), Pp. 71.
- [18]. A. A. Gokhale, S. Kandoi, J. P. Greeley, M. Mavrikakis, J. A. Dumesic, Molecular-Level Descriptions Of Surface Chemistry In Kinetic Models Using Density Functional Theory. Chem. Eng. Sci. 59, 4679 (2004).
- [19]. M. A. Bañares, Operando Methodology: Combination Of In Situ Spectroscopy And Simultaneous Activity Measurements Under Catalytic Reaction Conditions. Catal. Today 100, 71 (2005).
- [20]. A. Chakrabarti Et Al., A Decade+ Of Operando Spectroscopy Studies. Catal. Today 283, 27 (2017).
- [21]. H. Topsøe, Developments In Operando Studies And In Situ Characterization Of Heterogeneous Catalysts. J. Catal. 216, 155 (2003).
- [22]. I. E. Wachs, International Congress On Operando Spectroscopy: Fundamental And Technical Aspects Of Spectroscopy Of Catalysts
- Under Working Conditions Lunteren, The Netherlands (March 2-6, 2003). Catal. Commun. 4, 567 (2003).
- [23]. B. M. Weckhuysen, Determining The Active Site In A Catalytic Process: Operando Spectroscopy Is More Than A Buzzword. Phys. Chem. Chem. Phys. 5, 4351 (2003).
- [24]. L. Grajciar Et Al., Towards Operando Computational Modeling In Heterogeneous Catalysis. Chem. Soc. Rev. 47, 8307 (2018).
- [25]. S. Döpking, S. Matera, Error Propagation In First-Principles Kinetic Monte Carlo Simulation. Chem. Phys. Lett. 674, 28 (2017).
- [26]. S. Gautier, S. N. Steinmann, C. Michel, P. Fleurat-Lessard, P. Sautet, Molecular Adsorption At Pt(111). How Accurate Are Dft Functionals? Phys. Chem. Chem. Phys. 17, 28921 (2015).