# A Study of Growth of Financial Inclusion in India

## Dr. Rashmi Paranjpye

Associate Professor, DY Patil B-School, Tathawade, Pune, India

#### Abstract

Inclusive financial systems lead to stronger and sustainable economic growth and development. Therefore achieving financial inclusion has become a priority for many countries across the globe. Financial inclusion can be defined as the availability and equality of opportunities to access financial services. It helps individuals and businesses to access affordable, appropriate and timely financial products and services. Hence the researcher felt the need to analyze the growth of financial inclusion. This study aims to analyze the growth and identify the indicators of financial inclusion in India. Secondary data has been collected from authentic sources such as websites of RBI and journals.

The data has been presented in the form of charts and tables in the paper. From the analysis done it can be observed that the bank branches have increased 21% more if compared with the year 2014 under the PMJDY. In the year 2017 there has been a sizable increase in the number of branches across all regions. In 2018 there has been 39% increase in ATMs as compared to 2014. It is observed that over 35 crore new accounts have been opened and over 96000 crores have been deposited in the newly opened bank accounts. There are 53% women Jan-Dhan account holders and 59% Jan-Dhan accounts are in rural and semi-urban areas. Thus financial inclusion of women is rapid. There is an increase of 438.71% in amount disbursed through KCC and whopping increase of 4885.71% in GCC in 2019 if compared with the year 2010.

Keywords: - Financial inclusion, Indicators, BP, DP, CP, KCC, GCC

Date of Submission: 20-05-2020 Date of Acceptance: 05-06-2020

### I. Introduction

Inclusive financial systems lead to stronger and sustainable economic growth and development. Therefore achieving financial inclusion has become a priority for many countries across the globe. Financial inclusion can be defined as the availability and equality of opportunities to access financial services. It helps individuals and businesses to access affordable, appropriate and timely financial products and services. Hence the researcher felt the need to analyze the growth of financial inclusion. This study aims to analyze the growth and identify the indicators of financial inclusion in India. Secondary data has been collected from authentic sources such as websites of RBI and journals. The data has been presented in the form of charts and tables in the paper.

The indicators of financial inclusion in India are Banking Penetration (BP), Credit Penetration (CP), Deposit Penetration (DP) and Insurance Penetration (IP). The RBI has made sustained efforts and the Government has announced several policies from the point of view of financial inclusion. The branching of banks into rural areas, ATMs, extending loans for agriculture, the BSBDAs, KCCs, GCCs, PMJDY are some of the initiatives of the government to reduce poverty and financial exclusion.

### **II.** Research Objectives

The objectives of the present study are:

- 1. To compute the growth of financial inclusion in India
- 2. To identify the indicators of financial inclusion in India

### III. Research Methodology

Data has been collected from secondary sources. This study aims at analyzing the growth in financial inclusion in India. The paper also aims to identify the indicators of financial inclusion in India. Data has been collected from authentic websites such as RBI. Sources of data are Report on financial inclusion by RBI and Annual reports of RBI. Data sources have been mentioned wherever necessary.

### **IV. Literature Review**

Inoue, Takeshi (2019)<sup>1</sup> in their paper 'Financial inclusion and poverty reduction in India' have investigated the impact of financial development on poverty conditions in India. More than private sector banks,

public sector banks have made a greater contribution to reducing poverty in India. Though the non performing assets of public sector banks are increasing, they are contributing to financial inclusion. Sethi S.K. and Goyari P. (2018)<sup>2</sup> have examined the financial inclusion of Indian states by applying the financial inclusion index (FII). The study found that no Indian state belong to high financial inclusion during the period 2006 to 2014. Kerala has ranked at the top of FII followed by Goa, Delhi, Punjab, West Bengal and Tamil Nadu whereas Madhya Pradesh was at the bottom. Out of 22 states, there was no state under high inclusion category. Gupte R., Venkatramani B and Gupta D. (2012)<sup>3</sup> have used different methods to compute Financial Inclusion Index. The researchers have computed the FII for India as a geometric mean of four critical dimensions such as outreach (accessibility and penetration), usage, ease of transactions and cost of transactions. They have adopted the same methodology used by UNDP in computing the HDI in 2010.

Garg S. and Dr. Agarwal P. (2014)<sup>4</sup> have tried to understand the concept and extent of financial exclusion. The reasons for not having bank account are lack of money, a family member already having an account, cost and lack of necessary documents required to open accounts. The efforts taken are not getting the expected results. The concern of banks about profitability also has to be addressed. For achieving targets MSMEs are the best medium as they generate local demand and consumption and thus provide employment. Linking of Aadhar card to bank accounts could also be a good solution. Post offices also have a good reach in rural areas. Thus innovative products, effective regulatory norms and leveraging technology can help to increase financial inclusion.

Dr. N.Rajsekharan in his paper 'Including the Excluded: The Scenario of Financial Inclusion in India'(2018)<sup>5</sup> have mentioned that lack of financial literacy and low and irregular income affects the growth rate of financial inclusion. The barriers to inclusion such as remoteness, lack of proper documents, high cost, and lack of financial literacy lead to financial exclusion. These have to be overcome to increase financial inclusion. Government initiatives such as Aadhar card linking to bank account, no frills account, financial literacy, micro finance institutions, GCC, KCC are useful in overcoming financial exclusion. Ghosh M. & Dixit R.(2013)<sup>6</sup> have compared India with China, Germany and rest of the world with respect to indicators of financial inclusion. The data clearly shows that India needs to adapt to more aggressive policy for financial inclusion so as to attain holistic growth and be comparable with the inclusion standards of developing and developed countries. The paper states that there is no significant association between the rate of financial inclusion and unemployment.

### IV. Financial Inclusion

The key indicators of financial inclusion are financial literacy, banking penetration, credit penetration and deposit penetration availed by the poor and remote areas.

**Banking Penetration**: The Government initiated Pradhan Mantri Jan Dhan Yojana (PMJDY) in August 2014 to provide banking services for every unbanked household.

Banking Service Points: The strength of bank branches and ATMs has been augmented over the years.

Table 1: Number of Bank branches of Scheduled Commercial Banks

As on	Rural	Semi-urban	Urban	Metropolitan	Total
31.03.2014	41862	32590	20820	22544	117816
31.03.2015	45118	34963	22354	24058	126493
31.03.2016	48244	37647	23944	25610	135445
31.03.2017	49820	39059	24977	26655	140511
	50735o				
31.03.2018	50735	39694	25377	26887	142693

Source: Financial Inclusion Annual Report 2019
The number of bank branches is increasing every year.

Table 2: Percentage Increase in Bank Branches with 2014 as Base Year

As on	Rural	Semi-urban	Urban	Metropolitan	Total
31.03.2015	8	7	7	7	7
31.03.2016	15	16	15	14	15
31.03.2017	19	20	20	18	19
31.03.2018	21	22	22	19	21

The table shows that the bank branches have increased 21% more if compared with the year 2014. In the year 2017 there has been a sizable increase in the number of branches across all regions.

DOI: 10.9790/487X-2206020813 www.iosrjournals.org 9 | Page

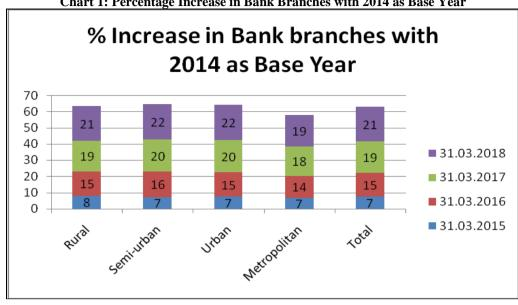


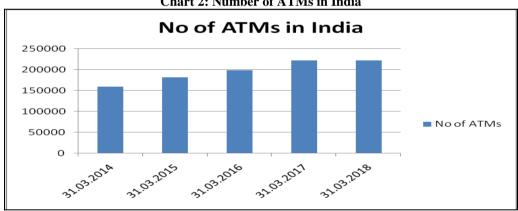
Chart 1: Percentage Increase in Bank Branches with 2014 as Base Year

Table 3: No of ATMs in India

1 WOLD DV 1 10 OF 12 211 21 211 211 211 211 211 211 211			
		% Increase with Base	
As on	No of ATMs	Year 2014	
31.03.2014	160055		
31.03.2015	181398	13	
31.03.2016	199099	24	
31.03.2017	222475	39	
31.03.2018	222247	39	

Source: Financial Inclusion Annual Report 2019

Chart 2: Number of ATMs in India



From Table 3 and Chart 2 it can be seen that every year the number of ATMs in India are increasing. In 2018 there has been 39% increase in ATMs as compared to 2014.

The number of digital transactions were 3120 crores and number of card acceptances of Point of Sale (POS) was 37.22 lakhs in 2018-2019.

### Performance of Pradhan Mantri Jan Dhan Yojana (PMJDY):

PMJDY was launched on 28<sup>th</sup> August 2014. It envisages universal access to banking facilities with at least one basic banking account for every household.

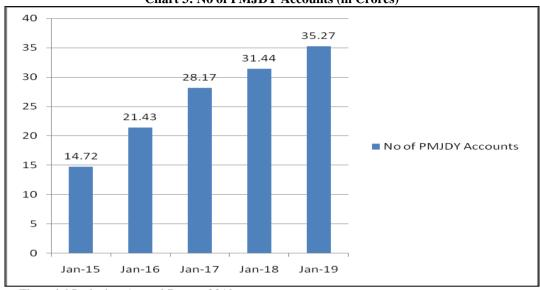
**Table 4: PMJDY Accounts** 

Year	No of PMJDY Accounts (in Crores)	% Increase in no of PMJDY Accounts (Base Year 2015)	Deposits in PMJDY Accounts (Rs in Crores)	% Increase in Deposits in PMJDY Accounts (Base Year 2015)
Mar-15	14.72		15670	
Mar-16	21.43	45.58	35672	127.65

DOI: 10.9790/487X-2206020813 www.iosrjournals.org 10 | Page

Mar-17	28.17	91.37	62972	301.86
Mar-18	31.44	113.59	78494	400.92
Mar-19	35.27	139.61	96107	513.32

**Chart 3: No of PMJDY Accounts (in Crores)** 



Source: Financial Inclusion Annual Report 2019

Since the launch the number of PMJDY accounts have increased more than two fold, from 14.72 crore accounts to 35.27 crore accounts.

### **Deposit Penetration:**

**Chart 4: Deposits in PMJDY Accounts (Rs in Crores)** 120000 96107 100000 78494 80000 62972 60000 Deposits in PMJDY Accounts (Rs) 35672 40000 15670 20000 Jan-15 Jan-16 Jan-17 Jan-18 Jan-19

Source: Financial Inclusion Annual Report 2019

Financial inclusion can be assessed by the deposits in the PMJDY accounts. The deposits in these accounts have increased more than six times since Jan 2015, in a span of 4 years till Jan 2019.

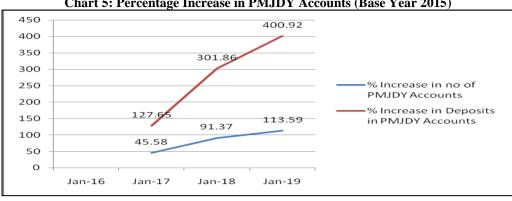


Chart 5: Percentage Increase in PMJDY Accounts (Base Year 2015)

It may be observed that over 35 crore new accounts have been opened and over 96000 crores have been deposited in the newly opened bank accounts. There are 53% women

Jan-Dhan account holders and 59% Jan-Dhan accounts are in rural and semi-urban areas. Thus financial inclusion of women is rapid.

#### **Credit Penetration:**

Mar-19

In rural areas with limited Point-of-Sale(POS) and limited ATM facilities General credit Card (GCC) and Kisan Credit Card (KCC) are issued. These are issued on the basis of assessment of income and cash flows of the households. Women are given preferential treatment under the GCC scheme. Local post offices, primary health centres, local government functionaries, farmers' association can be utilized by banks.

KCC (Amt in Rs KCC -% Increase with GCC (Amt in Rs GCC -% Increase with Base As On Base Year 2010 billion) Year 2010 billion) Mar-10 1240 -0.24 -37.43 Mar-11 1237 21.9 Mar-12 1652 33.23 27.3 -22.00 Mar-13 111.53 76.3 118.00 2623 Mar-14 3685 197.18 1097 3034.29 Mar-15 4382 253.39 1302 3620.00 Mar-16 5131 313.79 1493 4165.71 Mar-17 5805 368.15 2117 5948.57 Mar-18 6096 391.61 1498 4180.00

1745

4885.71

Table 5: Credit Penetration: KCC & GCC

Source: Compiled from Financial Inclusion Report 2019

6680

There is an increase of 438.71% in amount disbursed through KCC and whopping increase of 4885.71% in GCC in 2019 if compared with the year 2010. The credit disbursement under the GCC scheme is much more than KCC scheme.

438.71

#### **Indicators of Financial Inclusion:**

1	Banking Penetration		
1.1	Access to Banking services		
1.2	Banking Service Points		
1.3	Usage of Banking System		
2	Deposit Penetration		
2.1	Pradhan Mantri Jan Dhan Yojana (PMJDY)		
2.2	Basic Saving Bank Deposit Account (BSBDA) (No Frill Account)		
3	Credit Penetration		
3.1	Kisan Credit Card (KCC)		
3.2	General Credit Card (GCC)		
3.3	Pradhan Mantri Mudra Yojana(PMMY)		
3.4	Micro Finance		
3.5	Self Help Groups (SHG)		
4	Insurance Penetration		
4.1	Pradhan Mantri Suraksha Bima Yojana (PMSBY)		
4.2	Pradhan Mantri Jeevan Jyoti Bima Yojana (PMJJBY)		
4.3	Atal Pension Yojana		
5	Financial Literacy		

#### **Government Initiatives:**

Some initiatives by the government of India to boost financial inclusion are as follows:

- ➤ BSBDA This is a basic bank account where zero bank balance can be kept. This was issued by RBI in 2012
- > PMMY Under the scheme banks lend fixed amount in priority sector at affordable rate of interest.
- ➤ PMJJY It is a life insurance scheme from age 18-50 years at a low premium. It gives coverage upto 2 lacs and is under LIC of India on behalf of the government.
- Atal Pension Yojana It is a guaranteed pension scheme and is administered by Pension Fund Regulatory and Development Authority (PFRDA).

### V. Findings

The growth in financial inclusion in India can be analyzed by calculating the growth in banking penetration, credit penetration and deposit penetration. From the analysis done by the researcher, it can be observed that the bank branches have increased 21% more if compared with the year 2014 under the PMJDY. In the year 2017 there has been a sizable increase in the number of branches across all regions. In 2018 there has been 39% increase in ATMs as compared to 2014. The number of digital transactions were 3120 crores and number of card acceptances of Point of Sale (POS) was 37.22 lakhs in 2018-2019. Since the launch the number of PMJDY accounts have increased more than two fold, from 14.72 crore accounts to 35.27 crore accounts.

Deposit Penetration - Financial inclusion can be assessed by the deposits in the PMJDY accounts. The deposits in these accounts have increased more than six times since Jan 2015, in a span of 4 years till Jan 2019. It may be observed that over 35 crore new accounts have been opened and over 96000 crores have been deposited in the newly opened bank accounts. There are 53% women Jan-Dhan account holders and 59% Jan-Dhan accounts are in rural and semi-urban areas. Thus financial inclusion of women is rapid.

Credit penetration - There is an increase of 438.71% in amount disbursed through KCC and whopping increase of 4885.71% in GCC in 2019 if compared with the year 2010.

A list of indicators is given to assess the financial inclusion in India.

#### VI. Limitations

To assess the financial inclusion there are many parameters. The study could not cover all the parameters such as financial literacy. Hence some parameters such as banking facilities, credit facilities and deposits are only considered.

### VII. Conclusion

The researcher has analyzed parameters such as banking and credit facilities and deposits made in schemes of the government for the poor. India has made significant progress in financial inclusion. But due to lack of financial awareness of the people, government is not able to provide all services to the remote areas. Thus financial literacy has to be improved. Financial literacy will enhance finance inclusion.

#### **Bibliography**

- [1]. Inoue, Takeshi "Financial Inclusion and poverty reduction in India" Journal of Financial Economic Policy(2019): 11(1), pp21-33
- [2]. Susanta Kumar Sethy & Phanindra Goyari "Measuring Financial Inclusion of Indian States: An Empirical Study" Indian Journal of Economics and Development (2018)14-(1)
- [3]. Gupte R., Venkatramani B. & Gupta D. "Computation of financial inclusion index for India" Procedia Social and Behavioral Sciences(2012), 133-149
- [4]. Sonu Garg & Dr. Parul Agarwal, "Financial Inclusion in India: A Review on Initiatives and Achievements" IOSR Journal of Business Management(IOSR-JBM)(2014), Volume-16 Issue-6, pp52-61
- [5]. Dr. N.Rajsekaran, "Including the Excluded: The Scenario of Financial Inclusion in India" IOSR Journal of Business Management(IOSR-JBM)(2018), Volume-20 Issue-2, pp64-69
- [6]. Radhika Dixit & Munmun Ghosh, "Financial Inclusion for inclusive growth of India A study of Indian states" International Journal of Business Management and Research (IJBMR)(2013), Volume 3, Issue 1

Dr. Rashmi Paranjpye. "A Study of Growth of Financial Inclusion in India." *IOSR Journal of Business and Management (IOSR-JBM)*, 22(6), 2020, pp. 08-13.