# Association of Anuran to *Cyathea delgadii* Sternb. (Cyatheaceae) in Cerrado from Brazil

Domingos Lucas dos Santos-Silva<sup>1</sup>, Guilherme Sousa da Silva<sup>1</sup>, Ronison Ferreira Oliveira<sup>1</sup>, Gustavoda Silva Gomes<sup>1</sup>and Gonçalo Mendes da Conceição<sup>1</sup>

<sup>1</sup>Universidade Estadual do Maranhão/UEMA, Brazil. Corresponding Author: Domingos Lucas dos Santos-Silva

**Abstract:** The species of Cyathea delgadii Sternb. presents potential interaction with the flora and fauna, especially with the anuran fauna. Thus, the research aimed to verify the relationship between anuran amphibians and C. delgadii fern in two fragments in the brazilian Cerrado. The method used was active collection. eight species of anuran amphibians belonging to three families were recorded. Hylidae was the most representative, with six species, followed by Bufonidae and Leptodactylidae, which presented only one species each. Due to the lack of specific terms on species of anurans associated with arborescent ferns, especially with C. delgadii, the terms "samambaicolous" and "samambaigenous" were created, to guide future research that aims to know the ecology of anurans associated with ferns. For the anurans that use the ferns to shelter or for foraging activities, they will be called "samambaicolous" species, while the anuran species that use the ferns for breeding purposes will be called "samambaigenous".

Keywords: Samambaicolous, Samambaigenous, Anuran fauna, Ferns.

Date of Submission: 21-07-2018	Date of acceptance: 06-08-2018

## I. Introduction

The ferns, according with<sup>1</sup> present a potential of interactions with different groups of animals, although their life cycle is independent of the fauna as pollinating or dispersing agents.

Although of great morphological variation, with herbaceous and arborescent individuals<sup>2</sup>, the arborescents ferns interact perfectly with the flora and fauna, since their structures are used as a substrate for the development of bryophytes, epiphytic ferns and orchids, well as for different species of animals and fungi, thus noting its importance in environmental balance<sup>3,4,5 and 6</sup>.

In Brazil, the families Cyatheaceae and Dicksoniaceae are the most representative, since they encompass most arborescent ferns<sup>7</sup>. Cyatheaceae have four genera, to know: *Alsophila*, *Cnemidaria*, *Sphaeropteris* and *Cyathea*<sup>8</sup>, among the species of the genus *Cyathea*, is *C. delgadii* Sternb. This species is associated with the Semideciduous Forests, in humid sites and floodplain<sup>9</sup>.

Most species at some stage of their life cycle, according to<sup>10</sup>, need to integrate into at least one interspecific interaction. These interactions are of fundamental importance to the natural balance of an ecosystem<sup>11</sup>.

In the world, about 6,882 species of anurans are known<sup>12</sup>, these to the brazil are registered 988 species, being the country with the greatest diversity and richness of this animal group<sup>13,14</sup>.

Innumerable species of anurans use vegetables to shelter, foraging activities and for breeding purposes<sup>15,16</sup>. Anurans have a relevant control in the density of plant predators and have a role in regulating the nutrient dynamics of the Forest<sup>17,18</sup>. The loss of certain plants disfavours the occurrence of some species of this group<sup>19</sup>, since they do not occupy the total number of plants available in the areas<sup>20</sup>, as the selection of the plants by these animals<sup>21,22</sup> is associated with morphological variations of plants<sup>23,24,25 and 26</sup>.

Although there are studies about the anuran fauna of Maranhão, there are no works that analyze exclusively the composition of anurans associated with the arborescent ferns, especially the Cyatheaceae. Due to the intense explorations in the brazilian Cerrado, it is of particular importance to the realization of studies that reflect in the ecology of certain groups of animals and vegetables, for the purpose of subsidizing management plans. To this end, the study aimed to verify the relationship between anuran amphibians and the *C. delgadii* fern in two Cerrado fragments of Maranhão/Brazil.

# **II. Material and Methods**

Study area
The study area are localized in East from Maranhão, in municipalities of São João do Sóter, in Pedras
Village (04°58'43,98" S and 43°36'58" W) and the municipality of Matões, in Milagre Village (05°36'04,08" S
e 43°11'56,79" W) (figure 1). The area are forest remaining, with semidecidual forest and present physiognomies belonging to the Cerrado domain.

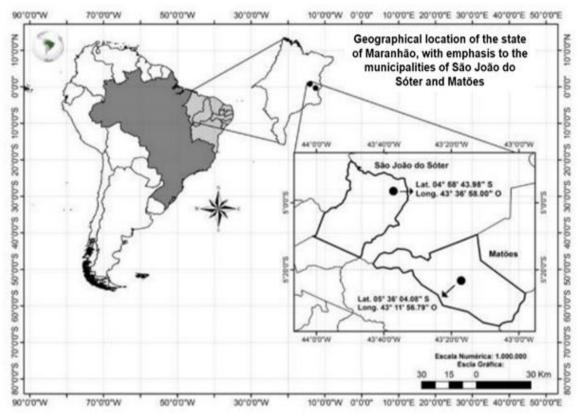


Figure 1. Location of study areas, in detail the state of Maranhão/Brazil and the municipalities of São João do Sóter and Matões. Organization: SILVA, W. F. N. 2016.



Figure 2. Village of Milagre/Matões, Maranhão, Brazil. A and B) *Cyathea delgadii* at the edge of the creek. Photos: SILVA, D.L.S., 2016



Figure 3. Pedras Village/São João do Sóter, Maranhão, Brazil. A e B) *Cyathea delgadii* on the bank of the creek. Photos: SILVA, D.L.S., 2016.

## Amostral delineament

The anuran fauna collections associated with *C. delgadii* were carried out between August and October 2015, with monthly expeditions lasting an average of three days. In the study areas, 07 (Milagres Village) and 06 (Pedras Village) plots of 300 m<sup>2</sup> (30x10m), the drainage line of the watercourse was installed parallel with 20 m inter-distancing, in which all individuals from *C. delgadii* (Figure 4). In each plot, was used collect method active "auditory, visual and occasional encounters"<sup>27,28</sup> with censuses performed at night by two people, in which the microhabitats of the associated anurans to *C. delgadii*.

The specimens were taken by hand using flashlights. The animals captured during the active searches were recorded in a field notebook, with the observation of the main characteristics specific to each individual, such as size, habitat, time, date and activity of each specimen. Following the observations, the amphibians were recorded in different photos representing the ventral and dorsal part to aid the identification of the animal and later returned to their environment, without sacrifice, being identified in the field, a method known as capture and release<sup>27,28,29 and 30</sup>.

The sampling adequacy was analyzed through the species accumulation curve and the similarity dendogram was obtained with the aid of the R.

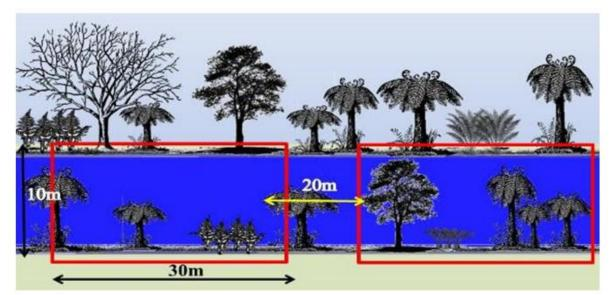


Figure 4. Illustrative scheme of the layout of the plots in the drainage line of the study areas, in Maranhão/Brazil. Organization: SILVA, D.L.S., 2016.

## **III. Results and Discussion**

Were recorded eight species of anuran amphibians belonging to three families (Figure 5). Hylidae was the most representative family, with six species (75%), while Bufonidae and Leptodactylidae presented anonly species each (12.5%).

The most constant species associated with *C. delgadii* was *Dendropsophus minutus* (Peters, 1872), since of the seven plots of Milagre Village/Matões municipality was recorded in three, and of the six plots of the Pedras Village/municipality of São João do Sóter was collected in two plots (Table 1).

The accumulation curve of the species not showed a stabilization in the plots installed in the two study areas, demonstrating that the sampling effort was insufficient to record the abundance of anuran species associated with *C. delgadii*, necessitating larger numbers of collection campaigns achieve sample adequacy (Figure 6).




Figure 5. Species of anuran amphibians associated to *Cyathea delgadii* in two Cerrado fragments from Maranhão state/Brazil. A) *Dendropsophus minutus* (Peters, 1872); B) *Hypsiboas punctatus* (Schneider, 1799);
C) *Dendropsophus decipiens* (Lutz, 1925); D) *Scinax nebulosus* (Spix, 1824); E) *Leptodactylus vastus* (Lutz, 1930); F) *Rhinella marina* (Linnaeus, 1758); G) *Scinax x-signatus* (Spix, 1824); H) *Osteocephalus taurinus* (Steindachner, 1862). Photos: SILVA, D.L.S., 2016

Tabela 1. List of species of anuran amphibians in Cyathea delgadii found in the plots sampled in the two	
vegetation fragments of Cerrado do Maranhão/Brazil.	

	Pedras Village (São João do Sóter)					Milagre Village (Matões)							
Family/Specie	01	02	03	04	05	06	07	08	09	10	11	12	13
Hylidae/Dendropsophus minutus	1	1	0	0	0	0	1	1	1	0	0	0	0
Hylidae/Dendropsophus decipiens	1	1	0	0	0	0	0	0	0	0	0	0	0
Hylidae/Hypsiboas punctatus	0	1	0	0	0	0	0	0	0	0	0	0	0
Hylidae/Scinax nebulosus	1	0	0	0	0	0	0	0	0	0	0	0	0
Hylidae/Scinax x-signatus	0	0	0	0	0	0	0	0	0	0	0	1	0
Hylidae/Osteocephalus taurinus	0	0	0	0	0	0	0	0	1	1	0	0	0
Bufonidae/Rhinella marina	0	1	1	0	0	0	0	0	0	0	0	0	0
Leptodactylidae/Leptodactylus vastus	0	0	0	1	0	0	0	0	1	0	0	0	0

Subtitle: (1) present; (0) absent.

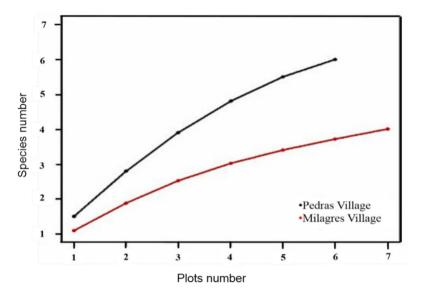


Figure 6. Curve of accumulation of *Cyathea delgadii* associated anurans species in the two study areas, Maranhão/Brazil.

The analysis of similarity revealed that, for the plots installed to register the anurans associated to *C*. *delgadii*, there was a qualitative differentiation, in which plots 4, 9 and 10 were grouped together, and in another branch plots 1, 2, 7 and 8 (Figure 7). The Plots 3 and 12 were the most dispersed in the analysis, in which plot 3 resembled the two clusters and plot 12 was isolated in the dendogram, showing distinct from the others, being able to be highlighting the characteristics of the habitation sites of the species in the studied area.

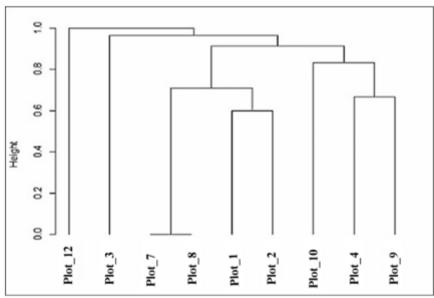


Figure 7. Jaccard similarity dendogram of the composition of the anurans in the plots of the two study areas, Maranhão/Brazil.

The knowledge of the number of species of an area is the first step to know the diversity, being of paramount importance for ecological studies<sup>31</sup>. In Brazil, there is still little research about ecology of anurans, in view of the great specific richness of the group<sup>32</sup>, since studies of this nature are fundamental for conservation purposes<sup>33</sup>.

In Brazil, studies about the importance of arboreal ferns, especially *C. delgadii* as microhabitats for anuran species are not documented, however, the research has observed the use of *C. delgadii* structures as nesting sites (at the apex of the caudice), feeding substrate (in the fronds) and shelter and/or refuge against predators (in the tangles of dried fronds and roots interlaces).

(Peixoto,1995)<sup>15</sup>, when investigating the associations between anurans and bromeliad, classified them in bromelicolous and bromeligenous, in which, the bromelicolous species, are anurans that are associated to bromeliads, but that reproduce in other places; and bromeligenous are species that depend of bromeliads to complement their life cycle.

With the purpose of guiding future ecological work on anurans associated with ferns, from this research, we classify here the species that use the ferns to house or for foraging activities as "**samambaicolous**", while the species of anurans that use the ferns for reproduction purposes will be called "**samambaigenous**".

From the cataloged species, it was observed that the specimens of the Hylidae family use *C. delgadii* structures for foraging and vocalization, and the interaction of insect predation on the *C. delgadii* fronds is perceptible. However, Bufonidae and Leptodactylidae species use the entanglements of *C. delgadii* roots for refuge and shelter, using them as a scar (Figure 8), known as occasional sowing species, since they have been observed in other vegetable sites.

As emphasized by<sup>34</sup>, the anurans are opportunistic and generalist in their food habitat, being specialized in some groups<sup>35,36</sup>. (Sabagh and Carvalho-e-Silva 2008)<sup>37</sup>, discuss that Bufonidae are very generalist, attacking prey available in their environment. In addition, <sup>35 and 36</sup> affirm that these animals have an ant food preference. In the studies of<sup>38</sup>, representatives of the Hylidae family present preference for arachnids and Hymenoptera, and<sup>39</sup> adds the insects, mainly of the order Diptera and Hemiptera. As for the diet of Leptodactylidae, they are considered non-specialists, feeding on arthropods, mainly spiders and orthopterans<sup>40</sup>.

The association of the anurans with *C. delgadii* can be explained by the availability of resources that allow these activities, since a variety of arthropods use *C. delgadii* structures to perform vital activities and to complete their cycles, whether they are breeding, foraging and feeding.

Environmental disturbances in the two study areas are remarkable, as deforestation, burning and toxic waste are released into the watercourses by residents who use the streams to clean domestic utensils. These activities limit the supply of niches, resources and contribute to the decline of the wealth and abundance of anurans, and lacking the viable environments to perform their functions, the presence of *C. delgadii* contributes to the dynamics of occupation by environments appropriate to their activities.

Researching the relationships of species with their habitats contributes to understanding how ecosystem impacts reflect the dynamics of species occupation<sup>40</sup>. According to<sup>41</sup>, the loss and destruction of habitats are responsible for the threat of extinction of about 30% of the species of this animal group.



Figure 8. Specimens of anurans using *Cyathea delgadii*. A) Bufonidae in rootinterlaces; B, C and E) Anurans in foraging and vocalization activities; D) Anuran able to prey on a Hemiptera; Fand G) Nesting of anurans. Photos: SILVA, D.L.S., 2016.

#### **IV. Conclusion**

Anuran amphibians and *C. delgadii* fern in fragments of Cerrado do Maranhão/Brazil show the differences in the morphological structures of *C. delgadii*, which provide macro and micro environments for the anurans to perform their biological activities, the population densities of the studied plant species along the watercourses in the studied areas become the most abundant substrata in the areas and are therefore used by these species of anurans.

For the lack of specific terms bout species of anurans associated with arborescent ferns, especially with *C. delgadii*, the terms "**samambaicolous**" and "**samambaigenous**" were created, to guide future works that aim to know the ecology of anurans associated with ferns. For the anurans that use the ferns to shelter or for foraging activities, they will be called "**samambaicolous**" species, while the anuran species that use the ferns forreproductionwill be called "**samambaigenous**".

Although there are gaps in information regarding the ecology of anurans associated with plants, the results presented here stand out as being pioneers. Thus, this research stimulates that future studies can be carried out with the intention of understanding the ecological roles of this animal group with the plants that interact in Cerrado areas in Brazil.

The direct and indirect anthropogenic action in the study areas should be minimized, as they alter the natural environments of the different species of flora and fauna present in the region. Thus, populations of *C*. *delgadii* present in the phytogeographical domain of Cerrado are important species for the maintenance of different species of anurans and other groups of vertebrates and invertebrates.

#### Acknowledgement

The first author is thanks to CAPES/FAPEMA for providing financial assistance in conducting this study.

#### References

- Zuquim G, Costa FRC, Prado J, Tuomisto H. Guia de Identificação das samambaias e licófitas da REBIO Uatumã, Amazônia Central. 2ª ed. Manaus: Editora INPA, 2012.
- [2]. Jones DL. Encyclopaedia of Ferns: a introduction to ferns, their structure, biology, economic importance, cultivacion and propagation. Portland: Timber, 1987.
- [3]. Sota ER. El epifitismo y las pteridofitas en Costa Rica (América Central). Nova Hedwigia. 1971.21.401-465.
- [4]. Granville MH. Monocotyledons and pteridophytes indicators of environmental constraints in the tropical vegetation. Candollea, 1984.39. (1) 265-269.
- [5]. Brade AC. Contribuição para o estudo da Flora Pteridofítica da Serra do Baturité, estado de Ceará. Rodriguésia, 1940.4(13)289-314.
- [6]. Senna RM. Pteridófitas no interior de uma floresta com Araucária: composição florística e estrutura ecológica. 1996. Dissertação de Mestrado. Universidade Federal do Rio Grande do Sul, Porto Alegre, 1996.
- [7]. Fernandes I. Taxonomia dos representantes de Cyatheaceae do nordeste oriental do Brasil. Pesquisa Botânica. 2003. (53) 7-53,
- [8]. Lellinger DB. The disposition of *Trichopteris* (Cyatheaceae). American Fern Journal, v.77, p. 90-94, 1987.
- [9]. Lehn CR, Resende UM. Estrutura populacional e padrão de distribuição espacial de *Cyathea delgadii* Sternb. (Cyatheaceae) em uma Floresta Estacional Semidecidual no Brasil Central. Revista Biociência .2007.13.188-195.
- [10]. Bronstein JL, Alarcón R, Geber M. The evolution of plant-insect mutualisms. New Phytologist 2006.172. 412-428, 2.
- [11]. Aguiar-Menezes EL, Menezes EB. Bases Ecológicas das Interações entre Insetos e Plantas no Manejo Ecológico de Pragas Agrícolas. In: AQUINO, A.M.; ASSIS, R.L. (Ed.). Agroecologia: Princípios e técnicas para uma agricultura orgânica Sustentável. Brasília, DF; Embrapa Informação Tecnológica.2005.323-339.
- [12]. AmphibiaWEB. Information on amphibian biology and conservation. Berkeley, California: AmphibiaWeb, 2018. Disponível em: http://amphibiaweb.org/index.html. (Acessado em: 23 jan. 2018).
- [13]. Segalla MV, Caramaschi U, Cruz CAG, Garcia PCA, Grant T, Haddad CFB, Langone J. Brazilian amphibians List of species. 2014. Disponível em: http://www.sbherpetologia.org.br. Acesso em: 01 abr. 2016.
- [14]. Frost DR. Amphibian Species of the world: an online reference. Version 6.0. 2017. Acessível em: http://research.amnh.org/vz/herpetology/amphibia. (Acessado em 23 jan. 2018).
- [15]. Peixoto OL. Associação de anuros e bromeliáceas na mata atlântica. Revista Universidade Rural 1995.17.75-83.
- [16]. Ferreira RB, Schineider JA, Teixeira RL. Diet, Fecundity, and Use of Bromeliads by *Phyllodytes luteolus* (Anura: Hylidae) in Southeastern Brazil. Journal of Herpetology. 2012.6.19–23.
- [17]. Wyman RL. Experimental assessment of salamanders as predators of detrital food webs: effects on invertebrates, decomposition and the carbon cycle. Biodiversity and Conservation. 1998(7).641-650.
- [18]. Beard KH, Vogt KA, Kulmatiski A. Top-down effects of a terrestrial frog on forest nutrient dynamics. A ecologia. 2002. (133)583-593,
- [19]. Miguel PS, Tavela RC, Martins-Neto RG. O Declínio Populacional de Anfíbios e suas Consequências Ecológicas. In: Congresso de Ecologia do Brasil, 8., 2007, Caxambu. Anais... Minas Gerais: SEB, 2007.
- [20]. Schineider JAP, Teixeira RL. Relacionamento entre anfíbios anuros e bromélias da Restinga de Regência, Linhares, Espírito Santo, Brasil. Iheringia. 2001.62.263-268.
- [21]. Pederassi J, Lima MSCS, Peixoto OL, Souza CAS. The choice of bromeliads as a microhabitat by *Scinax argyreornatus* (Anura, Hylidae). Brazilian Journal of Biology. 2012.2. 229-233.
- [22]. Pontes RC, Santori RT, Gonçalves E, Cunha FC, Pontes JAL. Habitat selection by anurofauna community at rocky seashore in coastal Atlantic Forest, Southeastern Brazil. Brazilian Journal of Biology. 2013.73.533–542.
- [23]. Feinsinger P. Coevolution and Pollination. In: FUTUYMA D.J, SLATKIN M (ed) Coevolution. Sunderland, Sinauer. 1983.282-310

- [24]. Araújo AC, Fischer EA, Sazima M. Floração seqüencial e polinização de três espécies de *Vriesea* (Bromeliaceae) na região de Juréia, sudeste do Brasil. Revista Brasileira de Botânica, 1994.17.113-118,
- [25]. Scarano FR, Duarte HM, Ribeiro KT, Rodrigues PJFP, Barcellos EMB, Franco AC, Brulfert J, Deléens E, Lüttge U. Four sites with contrasting environmental stress in southeastern Brazil: relations of species, life form diversity, and geographical distribution to ecophysiological parameters. Botanical Journal of the Linnean Society.2001.136.345-364,
- [26]. Scarano, F.R. Structure, function and floristic relationships of plant communities in stressful habitat marginal to the Brazilian Atlantic Forest. Annals of Botany. 2002. 90. 517-524.
- [27]. Crump ML, Scott JRNJ. Visual encounter surveys. In: HEYER WR, DONNELY MA, McDIARMID RW, HAYEK LA, FOSTER M. Standard methods for amphibians. Smithsonian Institution Press. Acesso em: 25/07/2018. 84-92. 1994. Disponible in: http://www.nri.org/projects/publications/ecological\_methods/m\_chapter11\_en.pdf.
- [28]. Sawaya RJ. História natural e ecologia das serpentes de Cerrado da região de Itirapina, SP, 2004. 137f.. Tese (Doutorado em Ecologia), Universidade Estadual de Campinas, Campinas. 2004.
- [29]. Heyer WR, Donelly MA Mcdiarmid RW, Hayek LAC, Foster MS. Measuring and monitoring biological diversity: standart methods for Amphibians. Smithsonian Institution Press. 1994.118-125.
- [30]. Diniz PC. Métodos de Amostragem da Herpetofauna, algumas dicas e orientações para estudantes e profissionais com pouca ou nenhuma experiência de campo. (Monografia) 2015. 24. Disponível em: http://www3.izabelahendrix.edu.br/ojs/index.php/aic/article/view/813.
- [31]. Lewinshon TM, Prado PI. Biodiversidade Brasileira: síntese do estado atual do conhecimto. Editora Contexto. São Paulo, SP, 2002.
- [32]. Keller L, Bortolini PHA, Copatti CE. Importância da preservação de anuros. In: Seminário Interdisciplinar de Ensino, Pesquisa e Extensão, 16., 2011, Cruz Alta. Anais... Rio Grande doSul: UNICRUZ, 2011.
- [33]. Eterovick PC, Carnaval ACOQ, Borges-Nojosa, DM, Silvano DL, Segalla MV, Sazima I. Amphibian declines in Brazil: an overview. Biotropica. 2005.37. (2)166-179.
- [34]. Duellman WE, Trueb L. Biology of amphibians. Ed. Johns Hopkins University Press, Baltimore, 1994.
- [35]. Toft CA. Feeding ecology of thirteen syntopic species of anurans in a seasonal tropical environment. Oecologia, 1980. 45.131-141.
- [36]. Isacch JP, Bargh M. Are bufonids specialized ant-feeders? A case test from the Argentinian flooding pampa. Journal of Natural History. 2002.36.
- [37]. Sabagh LT, Carvalho-e Silva AMPT Feeding overlap in two sympatric species of *Rhinella* (Anura: Bufonidae) of the Atlantic Rain Forest. Revista Brasileira de Zoologia, v. 25, n.2, p. 247–253, 2008.
- [38]. Freitas EB, Carvalho CB, Faria RG, Batista RC, Coelho WA, Bocchiglieri A. Nicho ecológico e aspectos da história natural de *Phyllomedusa azurea* (Anura: Hylidae, Phyllomedusinae) no Cerrado do Brasil Central. Biota Neotropica.2008.8. (4)101 – 110.
- [39]. López JA, Scarabotti PA, Medrano MC, Ghirardi R. Is the red spotted Green frog *Hypsiboas punctatus* (Anura: Hylidae) selecting it's prey? The importance of prey availability. Revista de Biología Tropical.2009.57.847 857.
- [40]. Toft CA. Evolution of diet specialization in poison-dart frogs (Dendrobatidae). Herpetologica. 1995.51. 202-216.
- [41]. Tews J, Brose U, Grimm V, Tielborger K, Wichmann MC, Schwager M, Jeltsch F. Animal species diversity driven by habitat heterogeneity/diversity: the importance of keystone structures. Journal of Biogeography. 2004.31.79-92.
- [42]. Stuart SN, Chanson JS, Cox NA, Young BE, Rodrigues ASL, Fischman DL, Waller RW. Status and trends of amphibian declines and extinctions worldwide. Science, New York. 2004.306. 1783-1786.

\*Santos-Silva DL, Silva GS, Oliveira RS, Gomes GS and Conceição GM. "Association of Anuran to *Cyathea delgadii* Sternb. (Cyatheaceae) in Cerrado from Brazil."IOSR Journal of Pharmacy and Biological Sciences (IOSR-JPBS) 13.4 (2018): 19-26.