Stephania glabra (Menispermaceae)- Phytochemical Perspective.

HemRaj Vashist

Assistant Professor LR Institute of Pharmacy, Solan (HP) Corresponding Author: HemRaj Vashist

Abstract

Background- Stephania glabra (Roxb) has long been used for the treatment of asthma with several other valuable uses. Over 150 alkaloids together with Flavonoids lignans, steroids, Terpenoids and coumarins have been identified in genus stephania. About 30 types of alkaloids are alone identified in S. glabra out of that Gindarudine and tetrahydropalmitine being the major one. Several other chemical constituents from the plant has been evaluated by using different chromatographic and Spectroscopical methods. **Method**-In the present study the ethanolic extract from the leaves of Stephania glabra was extracted by soxhlet apparatus. So obtained extract was redissolved in ethanol and evaluated for UV for 1, 0.1 and 0.01 % of after redissolving in ethanol also the FTIR spectroscopy was checked. **Result**-The UV Wavelength for 1%,0.1% and 0.01% dilutions was recorded between 92.15 and 92. 2 which was considered as 92. Gindarudine was its structural moiety with atropine the constituent used for the treatment of asthma. Again, the ftir data confirms the presence of Gindarudine and Tetrahydropalmitine after interpretion. Conclusion-From the whole study it is concluded that S. glabra can be used to formulate novel drug for the treatment of analgesia, inflammation and arthritis.

Key Words- Stephania glabra,, UV, FTIR, Gindarudine, Tetrahydropalmitine, Novel drug, Analgesia, Arthritis.

Date of Submission: 26-11-2018

Date of acceptance: 07-12-2018

I. Introduction

Stephania glabra (Menispermacee) is a large climbing vine grows at an altitude of 4000-7000ft from sea level. The shrub gives greenish yellowish to reddish yellowish flowers and tubers weighing upto 30 kg^{-1} .



Fig.1: Stephania glabra plant image from wild source.

Various researchers has reported for its use in ancient time as well as for its different pharmacological activities. Literature provide its importance in the treatment of diabetes, fever, gastric discomfort, amoebic dysentery, as an anthalmintic, in rheumatic bodyache, blood dysentery and bloody dysentery and in leprosy².

Several researchers have submitted different pharmacological activities for different diseases in researches and review works. The antimicrobial³ ani-inflammatory, analgesic and antipyretic⁴⁻⁷, hypotensive, antihyperglycemic⁸⁻¹⁰, antihistaminic, anthelmintic¹¹ activity of plant has been reported.

Reported preliminary phytochemical evaluation showed the presence of different chemical groups (Table 1)¹². The present work has been focused on phytochemical study of S. glabra.

Table .1: Showing the preliminary phytochemical evaluation of rhzome of *Stephania glabra* in three different solvents

solvents.				
SrNo.	Ethanolic Extract	Petether	D.Water	
1	Amino acid	Amino acid		
2	Alkalods			
3	Flavonoids	Flavonoids	Flavonoids	
4	Carbohydrates	Carbohydrates	Carbohydrates	
5	Phenols	Phenols		
6	Saponins			

The phytochemical screening had always been reported for the presence of morphine like alkaloid 'Gindarudine' from the ethanolic extract of tubers of *Stephania glabra* along with four more alkaloids viz. palmatin, Palmatine, dyhydrcorydaline and stepharanine by spectroscopical methods. Gindarudine was elucidated as 3,6-O, N-detrimethyl-10-hydroxy-thebane by means of spectroscopic data including 2DNMR studies tetrahydropalmitine has also been isolated from *Stephania glabra*². Along with four constituents several constituents have also been reported (Table 2)¹³

		Name		
1.	(+)-Pronuciferine	14.	stepholidine	
2.	Gindarine,	15.	(36), stepharine	
3.	Gindaricine,	16.),protoberberine, palmatine	
4.	gindarinine,	17.	dehydrocorydalmine	
5.	hyndarine,	18.	jatrorrhizine	
6.	magnoflorine,	19.	stepharanine,	
7.	N-thyloxystephanine,	20.	columbamine,	
8.	N-methylhydoxystepharine, remerine,	21.	N-desmethycycleanine,	
9.	stephararine,	22.	11-hydroxypalmatine	
10.	cycleanine	23.	glabradine	
11.	rotundine,	24.	gindarudine	
12.	capaurine			
13.	corydalmine			

Material - Leaves of *Stephania glabra* was collected from wild source of 'Gharsi' village hills, 54 Km far in north to solan district of HP India. The plant was authenticated at YS Parmar University Solan. The leaves were dried in shade.

Method- About 160 g of coarsely powdered drug was extracted by using soxhlet apparatus¹².

Experiment.

UV absorbance

Above extract was dissolved properly in sufficient amount of ethanol in clean beaker and kept intact. From the stock solution 1 ml was taken thrice to form three different dilutions as 1%, 0.1 % and 0.01% for UV absorbance. From the literature survey the wavelength for UV was found at 293 nm ¹⁴, here four different wavelengths were selected at 291,292,293 and 294 for all the three dilutions (table 3).

FTIR spectroscopy

The ethanolic dilution was checked for FTIR spectra to evaluate the presence of present chemical constituentsle (table 2)

II. Results

Table. 2:UV absorbance for different dilutions of Ethanolic extract of *Stephania glabra* leaves at different λ max

UV Absorbance

	Sr,No.	λmax	1%	0.1	0.01
[1	291 nm	1.179	0.603	0.075
ſ	2	292 nm	2.547	0. 606	
					0.075
Ī	3	293 nm	1.617	0.622	0.072
Ī	4	294 nm	1.520	0. 631	0.072

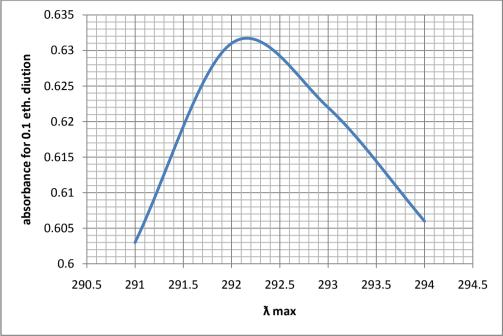


Fig.2: Showing mean λ -max at different absorbance for 0.1 % dilution.

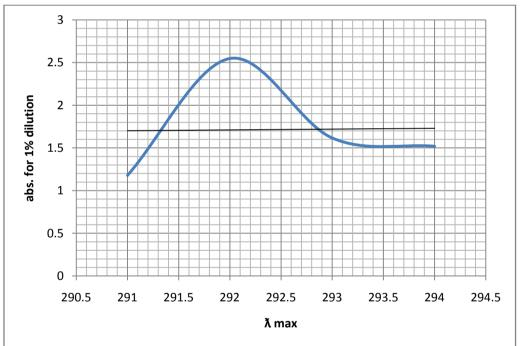


Fig.3: Showing mean λ-max at different absorbance for 1 % dilution of Ethanolic extract of Stephania glabra

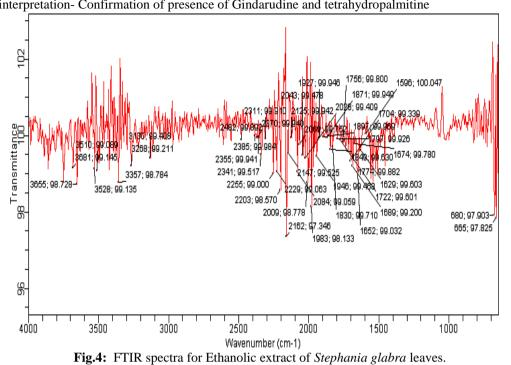




Table:1 showing FTIR interpretation of Fig no. ... for Gindarudine and tetrahydropalmitine.

		Peak	Peak Observed	Functional Group
Compound	Structure	range	(cm ⁻¹)	identified
		(cm ¹)		
Gindarudine	OHOCH3	1000-1200	1100 (Weak Band)	Tertiary amino
	OH OH	1200-1300	1210 (Weak Band)	Aromatic ether
		1200-1400	1380 (Medium Band)	Aromatic alcohol
		2860-2800	2830,2840(Weak Band)	Methoxy Compound
	Í	3000-3100	3050 (Medium Band)	C-H Isoquinoline
	он	1400-1600	1596 (Weak Band)	C-N struc Ring
		600-700	680,665 (High intense	Benzine Band
			band)	
Tetrahydropalma	00H3	2860-2800	2830,2840 (weakband)	Methoxy group
tine	CCH1	1500-1550	1510,1500 (High intense	Chlorine as HCl
	Íľ		peak)	
	HCL HCL	3000-3100	3050 (medium band)	
		1400-1600	1596 (weak band)	C-H Isoquinoline
	H,00	600-700	680,665 (High Intense	C-N struc Ring
	 осн,		Band)	Benzene ring

Sr.No	Gindarudine	Morphene
	Structure	Structure
	Description for	Similarity
Penacyclic ring with benzene ring A		
Two partially unsaturated cyclic ring B an C with ring I		
One piperidine ring D.		
	ydro furan ring E.	
One phen	enthrene ring structure structure.	

Table 2. showing the similarity of basic moieties of Gindarudine with morphine.

III. Discussion

In the present study by using spectroscopic analysis like UV and FTIR spectroscopy the absorbance is reported at 92.1 for 1% and 0.1% dilution where as n case of 0.01 % proper spectra was not observed. From the FTIR spectroscopy Gindarudine and Tetrahydro palmatine was confirmed on the basis of the presence of substitution. Both structures are having methoxy group and isoquinoline rings shows their similarity with analgesic and antipsychotic drug group. Whereas Gindarudine represent similarity with morphine on the basis of these two groups along with aromatic ether and alcohol and tertiary amino. The structure of Gindarudine was confirmed for its similarity with morphine. Moreover the basic moiety of Gindarudine resemble to that of the basic moiety of morphine (Table No. 2) .Tetrahydropalmatine is an isoquinoline alkaloid found mainly in the genus corydalis but also in other plants such as *Stephania rotunda* and other species of Stephania¹⁵. Several levo forms of tetrahydropalmitine has been formulated by several pharmaceutical companies which has been marketed worldwide under different brand name as an alternative to anxiolytic and sedative drugs of the benzodiazepine group and as analgesic like opiates it is also sold as dietary supplement. Also the anti inflammatory action has also been reported for its ethanolic extract².

IV. Conclusion

The similarity of Gindarudine with morphine and tetrahydropalmitine, the anxiolytic, analgesic, and anti-inflammatory agents with synthesized tetrahydropalmitine, is forcing to safe and new alternative formulation from S. glabra extract against pain and inflammation. The plant may provide safe and easy available raw materials for such medicines.

Reference

[1]. Deepak Kumar Semwal, Ruchi Badoni, Ravindra Semwal, Sudhir Kumar Kothiyal, Gur Jas Preet Singh, Usha Rawat. The genus Stephania (Menispermaceae): Chemical and pharmacological perspectives. Journal of Ethnopharmacology 132 (2010) 369–383

[2]. Hemraj, Neeraj Upmmanyu, Avnneet Gupta, Anil Jindal, Sunny Jaalhan .Pharmacological Activity of Stephania glabra, Woodfordia fruticosa, Cissempelos pareira-A Review. International Journal of Pharmacy and Pharmaceutical Sciencers.2012:4(3); 16-23.

[3]. HemRaj Vashist, Diksha Sharma. Ethnomedicinal Survey of Plant of Gharsi Village Hills and its Allied Area of District Solan. ijpps,2013;5(3):848-850.

[4]. HemRaj Vashist, Avneet Gupta, Neeraj Upmanyu. Comparative Evaluation of Analgesic and Anti-Inflammatory Activity of Cissampelos pareira and Stephania glabra. Asian journal of biological science, 2013

[5]. Kim, H.S., Zhang, Y.H., Oh, K.W., Ahn, H.Y. Vasodilating and hypotensive effects of fangchinoline and tetrandrine on the rat aorta and the stroke prone spontaneously hypertensive rat. Journal of Ethnopharmacology,1997; 58, 117–123.

[6]. Samwal DK, Samwal DB, Samwal R, Jacob R SinghV, Guraspreet. Analgesic and Antipyretic Activities of Gindarudine, a Morphine Alkaloid from Stephania glabra. Current Bioactive Compounds. 2011; 7(3):214-217.

[7]. Kang, H.S., Kim, Y.H., Lee, C.S., Lee, J.J., Choi, I., Pyun, K.H. Anti-inflammatory effects of Stephania tetrandra S. Moore on interleukin-6 production and experimental inflammatory disease models. Mediators of Inflammation.1996:5280–291.

[8]. Semwal, D.K., Rawat, U., Badoni, R., Semwal, R., Singh, R., Anti-hyperglycemic activity of Stephania glabra tubers in alloxan induced diabetic mice. Journal of Medicine 2010; 11: 17–19.

[9]. Tsutsumi, T., Kobayashi, S., Liu, Y.Y., 2003. Anti-hyperglycemic effect of fangchinoline

^{[10].} isolated from Stephania tetrandra Radix in streptozotocin-diabetic mice. Biological and Pharmaceutical Bulletin, 2003; 26,:313-317

- [11]. Liang, X.C., Hagino, N., Guo, S.S., Tsutsumi, T., Kobayashi, S., 2002. Therapeutic efficacy of Stephania tetrandra S. Moore for treatment of neovascularization of retinal capillary (retinopathy) in diabetes-in-vitro study. Phytomedicine 9,377-384.
- Das, B., Pal, P., Tandon, V., Lyndem, L.M., Kar, P.K., Rao, H.S.P., 2004. Anthelmintic efficacy of extract of Stephania glabra and [12]. aerial root extract of Trichosanthes multiloba in vitro: two indigenous plants in Shillong, India. Journal of Parasitic Diseases ,2004; 28: 37-44.
- [13]. HemRaj Vashist, Avneet Gupta, Neeraj Upmanyu. Pharmacognostical Evaluation of Ethanolic Extract of Woodfordia fruticosa, *Cissampelos pareira* and *Stephania glabra*. Singapore journal of scientific research, 2013. Deepak Kumar Semwala, Ruchi Badonib, Ravindra Semwalc, Sudhir Kumar Kothiyalb, Gur Jas Preet Singha, Usha Rawat, The
- [14]. genus Stephania (Menispermaceae): Chemical and pharmacological Perspectives, journal of ethnopharmacology, 2010;132:369-383
- [15]. Deepak Kumar Semwal. Antimicrobial Hasubanalactam alkaloid from Sitephania glabra.Planta medica.2009,75(4):378-80.(absorbance)
- [16]. Sutin EL, Jacobowitz DM. Nsurochemicals in the dorsopentine tegmentum. Prog brain res. 1991;88:3-14.

_____ HemRaj Vashist. " Stephania glabra (Menispermaceae)- Phytochemical Perspective.." IOSR Journal of Pharmacy and Biological Sciences (IOSR-JPBS) 13.6 (2018): 35-40. _____